

Intake Totals

	01/01/20 to 12/31/20	01/01/21 to 12/31/21	Percent Change
All Jurisdictions	17,956	22,771	26.82%
Dogs	10,568	12,466	17.96%
Picked up by Animal Control	6,322	7,658	21.13%
Stray Animals	4,154	4,969	19.62%
Owner Surrenders	379	535	41.16%
Adoption Returns	0	1	100.00%
Confiscations	1,789	2,153	20.35%
Dropped off at The Animal Foundation	4,246	4,808	13.24%
Stray Animals	3,289	3,702	12.56%
Owner Surrenders	520	735	41.35%
Adoption Returns	431	371	-13.92%
Born at TAF	6	0	-100.00%
Cats	5,767	7,013	21.61%
Picked up by Animal Control	2,489	3,310	32.99%
Stray Animals	1,630	2,346	43.93%
Owner Surrenders	256	248	-3.13%
Confiscations	603	707	17.25%
Born at TAF	0	9	900.00%
Dropped off at The Animal Foundation	3,278	3,703	12.97%
Stray Animals	2,812	3,157	12.27%
Owner Surrenders	344	439	27.62%
Adoption Returns	81	73	-9.88%
Born at TAF	41	34	-17.07%
Others	1,621	3,292	103.08%
Picked up by Animal Control	1,200	2,504	108.67%
Stray Animals	807	1,033	28.00%
Owner Surrenders	146	305	108.90%
Confiscations	247	1,166	372.06%
Dropped off at The Animal Foundation	421	788	87.17%
Stray Animals	288	495	71.88%
Owner Surrenders	96	205	113.54%
Adoption Returns	21	13	-38.10%
Born at TAF	16	75	368.75%



Outcome Totals

	01/01/20 to 12/31/20	01/01/21 to 12/31/21	Percent Change
Jurisdictions	18,104	19,386	7.08%
Dogs	10,720	10,884	1.53%
Adoption	4,592	3,996	-12.98%
Died	38	67	76.32%
	1,016	1,183	16.44%
Missing/Escaped	6	48	700.00%
Returned to Owner	3,592	4,028	12.14%
Transfer	1,476	1,562	5.83%
Cats	5,743	5,520	-3.88%
Adoption	3,199	2,405	-24.82%
Died	67	238	255.22%
Euthanasia	718	887	23.54%
Missing/Escaped	5	10	100.00%
Returned to Owner	276	292	5.80%
RTF	238	203	-14.71%
SNR	733	891	21.56%
Transfer	507	594	17.16%
Others	1,641	2,982	81.72%
Adoption	597	1,041	74.37%
Died	68	208	205.88%
Euthanasia	538	976	81.41%
Missing/Escaped	2	10	400.00%
Returned to Owner	90	125	38.89%
RTF	22	56	154.55%
Transfer	324	566	74.69%



Foster Statistics

	01/01/20 to 12/31/20	01/01/21 to 12/31/21	Percent Change
risdictions			
otal			
Animals Sent to Foster	2,319	2,468	6.43%
Animal Returned from Foster	2,308	1,669	-27.69%
Foster Parents	704	735	4.40%
Avg. Time in Foster	35	40	14.24%
Dogs			
Animals Sent to Foster	713	519	-27.21%
Animal Returned from Foster	699	456	-34.76%
Foster Parents	344	293	-14.83%
Avg. Time in Foster	25	31	22.32%
Cats			
Animals Sent to Foster	1,535	1,763	14.85%
Animal Returned from Foster	1,538	1,076	-30.04%
Foster Parents	383	460	20.10%
Avg. Time in Foster	39	47	19.24%
Others			
Animals Sent to Foster	71	186	161.97%
Animal Returned from Foster	71	137	92.96%
Foster Parents	33	37	12.12%
Avg. Time in Foster	37	16	-57.43%

Foster to Adopt Statistics

	01/01/20 to 12/31/20	01/01/21 to 12/31/21	Percent Change
urisdictions			
Total			
Animals Sent to Foster to Adopt	577	3,520	510.05%
Animal Returned from Foster to Adopt	578	1,351	133.74%
Foster to Adopt Parents	554	3,292	494.22%
Avg. Time in Foster to Adopt	14	46	230.52%
Dogs			
Animals Sent to Foster to Adopt	441	2,253	410.88%
Animal Returned from Foster to Adopt	445	907	103.82%
Foster to Adopt Parents	427	2,153	404.22%
Avg. Time in Foster to Adopt	13	46	249.61%
Cats			
Animals Sent to Foster to Adopt	129	1,188	820.93%
Animal Returned from Foster to Adopt	125	412	229.60%
Foster to Adopt Parents	120	1,079	799.17%
Avg. Time in Foster to Adopt	17	48	186.45%



Others			
Animals Sent to Foster to Adopt	7	79	1,028.57%
Animal Returned from Foster to Adopt	8	32	300.00%
Foster to Adopt Parents	7	72	928.57%
Avg. Time in Foster to Adopt	16	28	71.50%

Shelter Surgery Totals

	1/1/2020 to 12/31/2020	1/1/2021 to 12/31/2021	Percent Change
All Jurisdictions	10,086	7,115	-29.46%
Dogs	4,420	3,819	-13.60%
Spay/Neuter	4,323	3,810	-11.87%
Adoption	2,487	1,822	-26.74%
Transfer to Partner	469	385	-17.91%
Returned to Owner	972	1,346	38.48%
Foster	363	218	-39.94%
Other Outcomes	32	39	21.88%
Other Surgery	97	9	-90.72%
Adoption	32	2	-93.75%
Transfer to Partner	12	1	<u>-91.67%</u>
Returned to Owner	21	4	<u>-80.95%</u>
Foster	27	2	-92.59%
Other Outcomes	5	0	-100.00%
Cats	5,485	3,074	-43.96%
Spay/Neuter	5,437	3,074	-43.46%
Adoption	2,095	1,188	-43.29%
Transfer to Partner	64	84	31.25%
Returned to Owner	245	82	-66.53%
SNR	727	605	<u>-16.78%</u>
TNR	2,090	818	-60.86%
Foster	173	187	8.09%
Other Outcomes	43	110	155.81%
Other Surgery	48	0	<u>-100.00%</u>
Adoption	5	0	-100.00%
Transfer to Partner	5	0	<u>-100.00%</u>
Returned to Owner	9	0	<u>-100.00%</u>
SNR	3	0	<u>-100.00%</u>
TNR	5	0	<u>-100.00%</u>
RTF	5	0	<u>-100.00%</u>
Foster	11	0	<u>-100.00%</u>
Other Outcomes	5	0	-100.00%
Others	181	222	22.65%)
Spay/Neuter	179	222	24.02%
Adoption	140	164	<u> 17.14%</u>
Transfer to Partner	20	36	80.00%
Returned to Owner	7	1	<u>-85.71%</u>
Foster	7	9	28.57%
Other Outcomes	5	12	140.00%
Other Surgery	2	0	-100.00%
Adoption	2	0	-100.00%

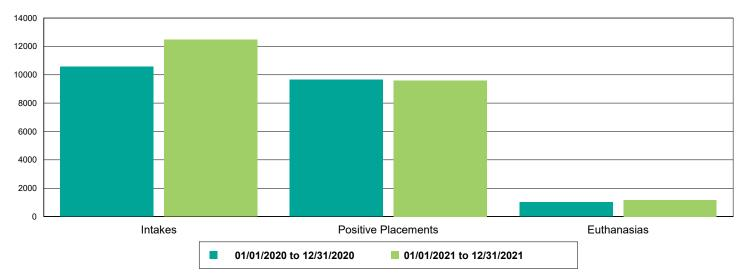


Public Services

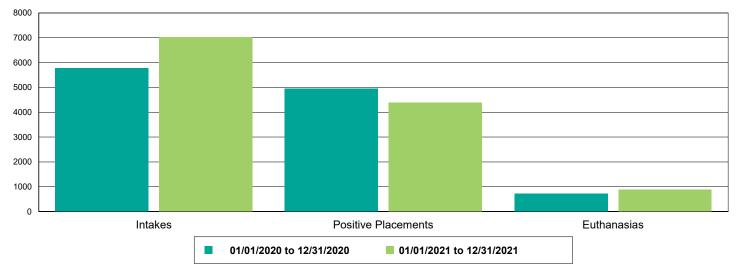
	01/01/20 to 12/31/20	01/01/21 to 12/31/21	Percent Change	
Dogs	10,020	7,508	-25.07%	
Owner Requested Euthanasia	2,255	1,568	-30.47%	
Public S/N Clinic - Microchips Implanted	280	167	-40.36%	
Public S/N Clinic - Surgeries	834	709	-14.99%	
Public S/N Clinic - Animals Vaccinated	536	458	-14.55%	
Bordetella	457	410	-10.28%	
DAPPv	470	411	-12.55%	
Deworming	146	43	-70.55%	
Rabies	396	347	-12.37%	
Vaccine Clinic - Microchips Implanted	666	705	5.86%	
Vaccine Clinic - Animals Vaccinated	6,946	5,152	-25.83%	
Bordetella	3,349	2,674	-20.16%	
DAPPv	7,394	5,458	-26.18%	
Deworming	4,003	3,117	-22.13%	
K9 FLU BIVALENT	30	91	203.33%	
K9 H3N2	72	0	-100.00%	
Rabies	4,494	3,697	-17.73%	
Cats	2,240	1,769	-21.03%	
Owner Requested Euthanasia	581	408	-29.78%	
Public S/N Clinic - Feline Testing - Cats Tested	10	8	-20.00%	
Public S/N Clinic - Microchips Implanted	114	93	-18.42%	
Public S/N Clinic - Surgeries	406	357	-12.07%	
Public S/N Clinic - Animals Vaccinated	315	272	-13.65%	
Deworming	162	95	-41.36%	
FeLV	36	14	-61.11%	
Rabies	300	259	-13.67%	
Vaccine Clinic - Microchips Implanted	124	110	-11.29%	
Vaccine Clinic - Animals Tested	54	37	-31.48%	
FELV/FIV	54	38	-29.63%	
Vaccine Clinic - Animals Vaccinated	1,266	986	-22.12%	
Deworming	878	611	-30.41%	
FeLV	133	76	-42.86%	
FRCPC	1,378	1,072	-22.21%	
Rabies	951	728	-23.45%	
Others	32	32	0.00%	
Owner Requested Euthanasia	32	32	0.00%	



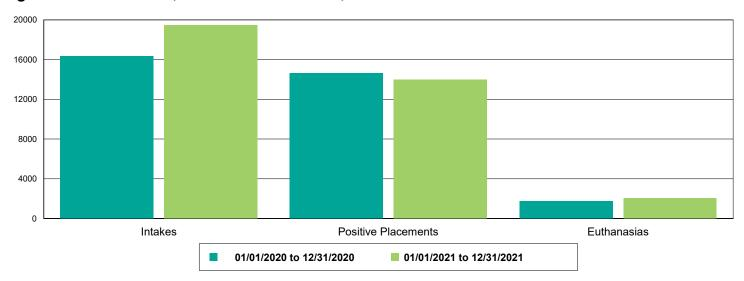
Dog Intakes, Positive Placements, and Euthanasias



Cat Intakes, Positive Placements, and Euthanasias

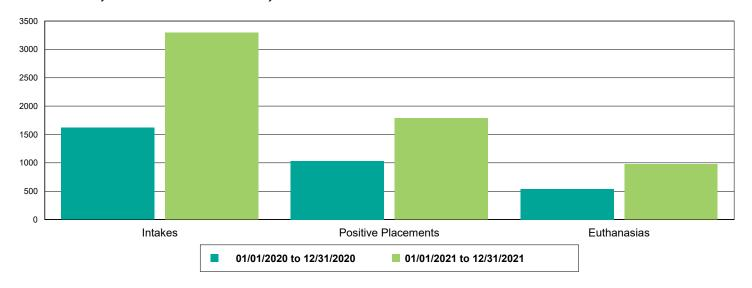


Dogs And Cats Intakes, Positive Placements, and Euthanasias





Other Intakes, Positive Placements, and Euthanasias





Live Release, Euthanasia, and Adoption Return Rates

	01/01/20 to 12/31/20	01/01/21 to 12/31/21	Percent Change
risdictions			
Total			
Live Release Rate	86.42%	81.29%	-5.94%
Euthanasia Rate	12.55%	15.71%	25.20%
Adoption Return Rate	6.35%	6.15%	-3.15%
Dogs and Cats			
Live Release Rate	88.76%	85.17%	-4.05%
Euthanasia Rate	10.53%	12.62%	19.81%
Adoption Return Rate	6.57%	6.95%	5.79%
Young (<= 5 mo)			
Live Release Rate	93.85%	80.87%	-13.83%
Euthanasia Rate	4.55%	10.71%	135.53%
Adoption Return Rate	1.60%	1.82%	14.32%
Adult (>= 6 mo)			
Live Release Rate	87.57%	85.93%	-1.87%
Euthanasia Rate	11.93%	12.96%	8.60%
Adoption Return Rate	8.76%	8.28%	-5.52%
Dogs			
Live Release Rate	90.11%	88.07%	-2.26%
Euthanasia Rate	9.48%	10.87%	14.68%
Adoption Return Rate	9.39%	9.31%	-0.82%
Young (<= 5 mo)			
Live Release Rate	94.86%	95.80%	0.99%
Euthanasia Rate	3.85%	1.78%	-53.86%
Adoption Return Rate	3.04%	2.97%	-2.32%
Adult (>= 6 mo)			
Live Release Rate	89.78%	87.61%	-2.42%
Euthanasia Rate	9.87%	11.42%	15.66%
Adoption Return Rate	10.04%	9.77%	-2.68%
Cats			
Live Release Rate	86.24%	79.44%	-7.89%
Euthanasia Rate	12.50%	16.07%	28.53%
Adoption Return Rate	2.53%	3.04%	19.88%
Young (<= 5 mo)			
Live Release Rate	93.56%	75.91%	-18.86%
Euthanasia Rate	4.75%	13.68%	188.00%
Adoption Return Rate	1.28%	1.53%	19.50%
Adult (>= 6 mo)			
Live Release Rate	80.92%	81.24%	0.40%
Euthanasia Rate	18.15%	17.29%	-4.77%
Adoption Return Rate	4.50%	4.20%	-6.76%



Others			
Live Release Rate	62.95%	59.96%	-4.75%
Euthanasia Rate	32.78%	32.73%	-0.17%
Adoption Return Rate	3.52%	1.25%	-64.50%
Young (<= 5 mo)			
Live Release Rate	77.34%	82.69%	6.92%
Euthanasia Rate	11.72%	6.73%	-42.56%
Adoption Return Rate	1.67%	0.00%	-100.00%
Adult (>= 6 mo)			
Live Release Rate	61.73%	59.14%	-4.20%
Euthanasia Rate	34.57%	33.67%	-2.60%
Adoption Return Rate	3.72%	1.32%	-64.56%