

Intake Totals

	01/01/21 to 12/31/21	01/01/22 to 12/31/22	Percent Change
All Jurisdictions	22,765	24,215	6.37%
Dogs	12,467	13,569	8.84%
Picked up by Animal Control	7,657	8,332	8.82%
Stray Animals	4,968	5,320	7.09%
Owner Surrenders	535	706	31.96%
Adoption Returns	1	0	-100.00%
Confiscations	2,153	2,306	7.11%
Dropped off at The Animal Foundation	4,810	5,237	8.88%
Stray Animals	3,700	3,784	2.27%
Owner Surrenders	736	968	31.52%
Adoption Returns	371	408	9.97%
Born at TAF	3	77	2,466.67%
Cats	7,011	7,992	13.99%)
Picked up by Animal Control	3,310	3,409	2.99%
Stray Animals	2,346	2,252	-4.01%
Owner Surrenders	248	310	25.00%
Confiscations	707	841	18.95%
Born at TAF	9	6	-33.33%
Dropped off at The Animal Foundation	3,701	4,583	23.83%
Stray Animals	3,155	3,988	26.40%
Owner Surrenders	439	457	4.10%
Adoption Returns	73	73	0.00%
Born at TAF	34	65	91.18%
Others	3,287	2,654	-19.26%)
Picked up by Animal Control	2,504	1,665	-33.51%
Stray Animals	1,033	882	-14.62%
Owner Surrenders	305	89	-70.82%
Confiscations	1,166	694	-40.48%
Dropped off at The Animal Foundation	783	989	26.31%
Stray Animals	494	616	24.70%
Owner Surrenders	201	228	13.43%
Adoption Returns	13	33	153.85%
Born at TAF	75	112	49.33%



Outcome Totals

	01/01/21 to 12/31/21	01/01/22 to 12/31/22	Percent Change
I Jurisdictions	19,402	25,212	29.95%
Dogs	10,890	14,122	29.68%
Adoption	4,004	5,788	44.56%
Died	67	41	-38.81%
Euthanasia	1,183	2,261	91.12%
Missing/Escaped	49	87	77.55%
Returned to Owner	4,027	3,900	-3.15%
Transfer	1,560	2,045	31.09%
Cats	5,528	8,324	50.58%
Adoption	2,408	4,037	67.65%
Died	239	167	-30.13%
Euthanasia	888	1,432	61.26%
Missing/Escaped	11	37	236.36%
Returned to Owner	294	327	11.22%
RTF	203	312	53.69%
SNR	891	1,394	56.45%
Transfer	594	618	4.04%
Others	2,984	2,766	-7.31%
Adoption	1,043	1,642	57.43%
Died	208	133	-36.06%
Euthanasia	976	512	-47.54%
Missing/Escaped	10	14	40.00%
Returned to Owner	125	121	-3.20%
RTF	56	46	-17.86%
Transfer	566	298	-47.35%



Foster Statistics

	01/01/21 to 12/31/21	01/01/22 to 12/31/22	Percent Chang
risdictions			
Total			
Animals Sent to Foster	2,469	2,545	3.08%
Animal Returned from Foster	1,680	2,453	46.01%
Foster Parents	736	846	14.95%
Avg. Time in Foster	40	83	106.35%
Dogs			
Animals Sent to Foster	522	698	33.72%
Animal Returned from Foster	456	621	36.18%
Foster Parents	294	421	43.20%
Avg. Time in Foster	32	47	48.56%
Cats			
Animals Sent to Foster	1,761	1,714	-2.67%
Animal Returned from Foster	1,085	1,716	58.16%
Foster Parents	460	435	-5.43%
Avg. Time in Foster	47	98	109.18%
Others			
Animals Sent to Foster	186	133	-28.49%
Animal Returned from Foster	139	116	-16.55%
Foster Parents	37	32	-13.51%
Avg. Time in Foster	16	51	217.70%

Foster to Adopt Statistics

	01/01/21 to 12/31/21	01/01/22 to 12/31/22	Percent Change
Jurisdictions			
Total			
Animals Sent to Foster to Adopt	3,518	1,172	-66.69%
Animal Returned from Foster to Adopt	1,361	1,965	44.38%
Foster to Adopt Parents	3,290	1,116	-66.08%
Avg. Time in Foster to Adopt	47	142	198.84%
Dogs			
Animals Sent to Foster to Adopt	2,252	709	-68.52%
Animal Returned from Foster to Adopt	912	1,292	41.67%
Foster to Adopt Parents	2,152	696	-67.66%
Avg. Time in Foster to Adopt	48	137	187.58%
Cats			
Animals Sent to Foster to Adopt	1,187	377	-68.24%
Animal Returned from Foster to Adopt	415	638	53.73%
Foster to Adopt Parents	1,078	349	-67.63%
Avg. Time in Foster to Adopt	49	155	216.12%



Others			
Animals Sent to Foster to Adopt	79	86	8.86%
Animal Returned from Foster to Adopt	34	35	2.94%
Foster to Adopt Parents	72	72	0.00%
Avg. Time in Foster to Adopt	26	91	247.57%

Shelter Surgery Totals

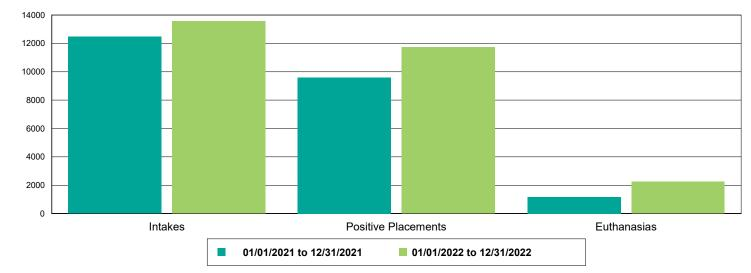
	1/1/2021 to 12/31/2021	1/1/2022 to 12/31/2022	Percent Change
All Jurisdictions	7,115	9,218	29.56%
Dogs	3,819	5,490	43.75%
Spay/Neuter	3,810	5,473	43.65%
Adoption	1,827	3,197	74.99%
Transfer to Partner	385	323	-16.10%
Returned to Owner	1,345	1,579	17.40%
Foster	214	248	15.89%
Other Outcomes	39	126	223.08%
Other Surgery	9	17	88.89%
Adoption	2	5	150.00%
Transfer to Partner	1	1	0.00%
Returned to Owner	4	10	150.00%
Foster	2	0	-100.00%
Other Outcomes	0	1	100.00%
Cats	3,074	3,489	13.50%
Spay/Neuter	3,074	3,489	13.50%
Adoption	1,199	2,241	86.91%
Transfer to Partner	84	48	-42.86%
Returned to Owner	82	93	13.41%
SNR	605	819	35.37%
TNR	818	7	-99.14%
Foster	183	208	13.66%
Other Outcomes	103	73	-29.13%
Others	222	239	7.66%
Spay/Neuter	222	239	7.66%
Adoption	167	216	29.34%
Transfer to Partner	36	8	-77.78%
Returned to Owner	1	1	0.00%
Foster	7	4	-42.86%
Other Outcomes	11	10	-9.09%



Public Services

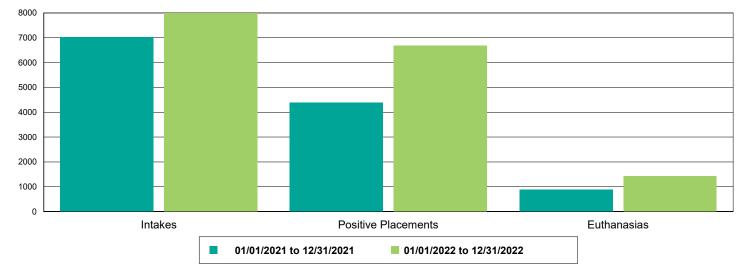
	01/01/21 to 12/31/21	01/01/22 to 12/31/22	Percent Change	
Dogs	7,507	2,258	-69.92%	
Owner Requested Euthanasia	1,568	933	-40.50%	
Public S/N Clinic - Microchips Implanted	167	0	-100.00%	
Public S/N Clinic - Surgeries	709	0	-100.00%	
Public S/N Clinic - Animals Vaccinated	458	0	-100.00%	
Bordetella	410	0	-100.00%	
DAPPv	411	0	-100.00%	
Deworming	43	0	-100.00%	
Rabies	347	0	-100.00%	
Vaccine Clinic - Microchips Implanted	705	292	-58.58%	
Vaccine Clinic - Animals Vaccinated	5,151	1,305	-74.67%	
Bordetella	2,674	614	-77.04%	
DAPPv	5,458	1,258	-76.95%	
Deworming	3,118	11	-99.65%	
K9 FLU BIVALENT	91	3	-96.70%	
Rabies	3,699	1,119	-69.75%	
Cats	1,769	506	-71.40%	
Owner Requested Euthanasia	408	270	-33.82%	
Public S/N Clinic - Feline Testing - Cats Tested	8	0	-100.00%	
Public S/N Clinic - Microchips Implanted	93	0	-100.00%	
Public S/N Clinic - Surgeries	357	5	-98.60%	
Public S/N Clinic - Animals Vaccinated	272	4	-98.53%	
Deworming	95	0	-100.00%	
FeLV	14	0	-100.00%	
FVRCP	0	4	400.00%	
Rabies	259	4	-98.46%	
Vaccine Clinic - Microchips Implanted	110	59	-46.36%	
Vaccine Clinic - Animals Tested	37	1	-97.30%	
FELV/FIV	38	1	-97.37%	
Vaccine Clinic - Animals Vaccinated	986	225	-77.18%	
Deworming	610	4	-99.34%	
FeLV	76	13	-82.89%	
FRCPC	1,072	211	-80.32%	
Rabies	729	207	-71.60%	
Others	32	154	381.25%	
Owner Requested Euthanasia	32	154	381.25%	



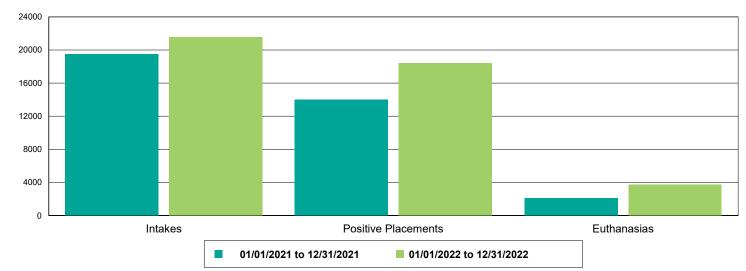


Dog Intakes, Positive Placements, and Euthanasias

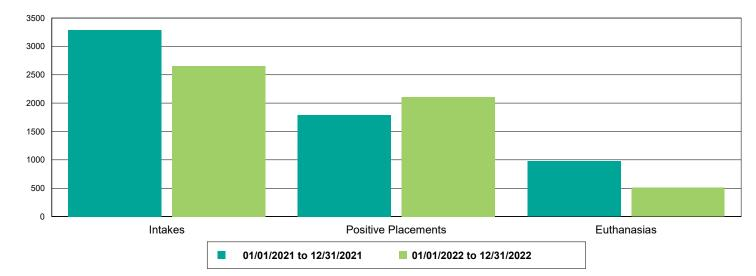
Cat Intakes, Positive Placements, and Euthanasias



Dogs And Cats Intakes, Positive Placements, and Euthanasias







Other Intakes, Positive Placements, and Euthanasias



Live Release, Euthanasia, and Adoption Return Rates

	01/01/21 to 12/31/21	01/01/22 to 12/31/22	Percent Change
risdictions			
Total			
Live Release Rate	81.29%	81.42%	0.17%
Euthanasia Rate	15.70%	16.68%	6.20%
Adoption Return Rate	6.14%	4.48%	-27.04%
Dogs and Cats			
Live Release Rate	85.16%	82.07%	-3.63%
Euthanasia Rate	12.61%	16.45%	30.43%
Adoption Return Rate	6.94%	4.90%	-29.46%
Young (<= 5 mo)			
Live Release Rate	80.88%	86.84%	7.37%
Euthanasia Rate	10.68%	9.96%	-6.76%
Adoption Return Rate	1.82%	1.64%	-10.08%
	1.0270	1.0170	10.0070
Adult (>= 6 mo)			
Live Release Rate	85.92%	81.02%	-5.70%
Euthanasia Rate	12.96%	17.88%	37.94%
Adoption Return Rate	8.26%	6.01%	-27.28%
Dogs			
Live Release Rate	88.07%	83.08%	-5.66%
Euthanasia Rate	10.86%	16.01%	47.38%
Adoption Return Rate	9.29%	7.05%	-24.13%
Young (<= 5 mo)			
Live Release Rate	95.81%	92.77%	-3.17%
Euthanasia Rate	1.77%	5.95%	235.97%
Adoption Return Rate	2.99%	3.64%	21.95%
Adult (>= 6 mo)			
Live Release Rate	87.60%	82.39%	-5.95%
Euthanasia Rate	11.41%	16.73%	46.58%
Adoption Return Rate	9.74%	7.35%	-24.58%
Cats			
Live Release Rate	79.41%	80.35%	1.17%
Euthanasia Rate	16.06%	17.20%	7.09%
Adoption Return Rate	3.03%	1.81%	-40.35%
Young (<= 5 mo)	75 000/		10 0 10
Live Release Rate	75.92%	85.04%	12.01%
Euthanasia Rate	13.64%	11.18%	-18.06%
Adoption Return Rate	1.53%	1.18%	-22.68%
Adult (>= 6 mo)			
Live Release Rate	81.20%	77.57%	-4.47%
Euthanasia Rate	17.30%	20.77%	20.05%
Adoption Return Rate	4.19%	2.45%	-41.65%



Others			
Live Release Rate	59.99%	76.17%	26.99%
Euthanasia Rate	32.71%	18.51%	-43.41%
Adoption Return Rate	1.25%	2.01%	61.24%
Young (<= 5 mo)			
Live Release Rate	82.86%	77.91%	-5.97%
Euthanasia Rate	6.67%	10.43%	56.44%
Adoption Return Rate	0.00%	2.83%	283.02%
Adult (>= 6 mo)			
Live Release Rate	59.15%	76.07%	28.59%
Euthanasia Rate	33.66%	19.02%	-43.50%
Adoption Return Rate	1.32%	1.95%	48.14%