

Intake Totals

	01/01/18 to 12/31/18	01/01/19 to 12/31/19	Percent Change
All Jurisdictions	26,083	27,934	7.10%
Dogs	16,203	16,907	4.34%)
Picked up by Animal Control	9,225	9,316	0.99%
Stray Animals	6,313	6,193	-1.90%
Owner Surrenders	669	685	2.39%
Confiscations	2,243	2,438	8.69%
Dropped off at The Animal Foundation	6,978	7,591	8.78%
Stray Animals	5,298	5,585	5.42%
Owner Surrenders	1,127	1,396	23.87%
Adoption Returns	513	564	9.94%
Born at TAF	40	46	15.00%
Cats	7,591	8,758	15.37%
Picked up by Animal Control	3,001	3,482	16.03%
Stray Animals	1,990	2,378	19.50%
Owner Surrenders	244	311	27.46%
Confiscations	767	793	3.39%
Dropped off at The Animal Foundation	4,590	5,276	14.95%
Stray Animals	3,863	4,328	12.04%
Owner Surrenders	591	758	28.26%
Adoption Returns	82	151	84.15%
Born at TAF	54	39	-27.78%
Others	2,289	2,269	-0.87%
Picked up by Animal Control	1,740	1,447	-16.84%
Stray Animals	777	777	0.00%
Owner Surrenders	125	74	-40.80%
Confiscations	838	595	-29.00%
Born at TAF	0	1	100.00%
Dropped off at The Animal Foundation	549	822	49.73%
Stray Animals	471	588	24.84%
Owner Surrenders	58	129	122.41%
Adoption Returns	12	15	25.00%
Born at TAF	8	90	1,025.00%



Outcome Totals

	01/01/18 to 12/31/18	01/01/19 to 12/31/19	Percent Change
I Jurisdictions	26,165	27,948	6.81%
Dogs	16,297	16,953	4.03%
Adoption	7,071	7,753	9.65%
Died	45	63	40.00%
Euthanasia	1,623	1,670	2.90%
Missing/Escaped	43	10	-76.74%
Returned to Owner	4,463	5,065	13.49%
Transfer	3,052	2,392	-21.63%
Cats	7,571	8,702	14.94%
Adoption	3,664	4,376	19.43%
Died	152	163	7.24%
Euthanasia	1,324	1,187	-10.35%
Missing/Escaped	28	9	-67.86%
Returned to Owner	319	353	10.66%
RTF	208	351	68.75%
SNR	877	1,326	51.20%
Transfer	999	937	-6.21%
Others	2,297	2,293	-0.17%
Adoption	762	1,087	42.65%
Died	97	108	11.34%
Euthanasia	892	504	-43.50%
Missing/Escaped	3	11	266.67%
Returned to Owner	82	161	96.34%
RTF	74	15	-79.73%
Transfer	387	407	5.17%



Foster Statistics

	01/01/18 to 12/31/18	01/01/19 to 12/31/19	Percent Change
risdictions			
Total			
Animals Sent to Foster	2,633	4,059	54.16%
Animal Returned from Foster	2,555	3,956	54.83%
Foster Parents	961	1,791	86.37%
Avg. Time in Foster	32	31	-2.46%
Dogs			
Animals Sent to Foster	950	1,748	84.00%
Animal Returned from Foster	898	1,711	90.53%
Foster Parents	618	1,276	106.47%
Avg. Time in Foster	21	20	-7.41%
Cats			
Animals Sent to Foster	1,571	2,090	33.04%
Animal Returned from Foster	1,547	2,027	31.03%
Foster Parents	366	559	52.73%
Avg. Time in Foster	38	42	10.97%
Others			
Animals Sent to Foster	112	221	97.32%
Animal Returned from Foster	110	218	98.18%
Foster Parents	42	57	35.71%
Avg. Time in Foster	38	22	-42.74%



Shelter Surgery Totals

	1/1/2018 to 12/31/2018	1/1/2019 to 12/31/2019	Percent Change
All Jurisdictions	14,724	15,408	4.65%
Dogs	7,787	8,162	4.82%
Spay/Neuter	7,669	8,032	4.73%
Adoption	4,381	4,673	6.67%
Transfer to Partner	1,374	897	-34.72%
Returned to Owner	1,514	1,664	9.91%
Foster	321	746	132.40%
Other Outcomes	79	52	-34.18%
Other Surgery	118	130	10.17%
Adoption	34	37	8.82%
Transfer to Partner	20	14	-30.00%
Returned to Owner	48	42	-12.50%
Foster	12	27	125.00%
Other Outcomes	4	10	150.00%
Cats	6,675	6,931	3.84%
Spay/Neuter	6,603	6,872	4.07%
Adoption	2,584	2,918	12.93%
Transfer to Partner	205	98	-52.20%
Returned to Owner	65	62	-4.62%
SNR	880	1,329	51.02%
TNR	2,629	2,120	-19.36%
RTF	0	1	100.00%
Foster	202	305	50.99%
Other Outcomes	38	39	2.63%
Other Surgery	72	59	-18.06%
Adoption	12	8	-33.33%
Transfer to Partner	3	5	66.67%
Returned to Owner	30	15	-50.00%
SNR	5	9	80.00%
TNR	12	3	-75.00%
RTF	1	4	300.00%
Foster	8	13	62.50%
Other Outcomes	1	2	100.00%
Others	262	315	20.23%
Spay/Neuter	258	312	20.93%
Adoption	215	247	14.88%
Transfer to Partner	37	47	27.03%
Returned to Owner	1	5	400.00%
Foster	1	7	600.00%
Other Outcomes	4	6	50.00%
Other Surgery	4	3	-25.00%
Adoption	3	2	-33.33%
Other Outcomes		1	0.00%
Other Outcomes	I	I	0.0070



Public Services

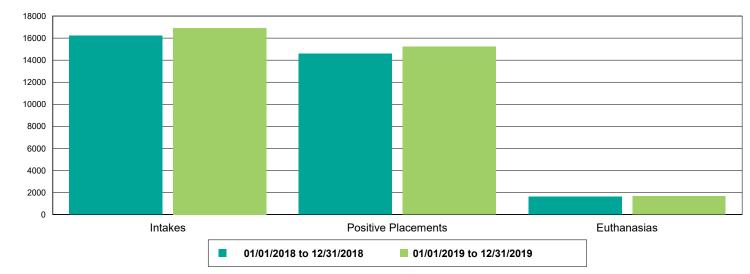
	01/01/18 to 12/31/18	01/01/19 to 12/31/19	Percent Change	
Dogs	15,530	16,319	5.08%	
Owner Requested Euthanasia	1,935	2,160	11.63%	
Public S/N Clinic - Microchips Implanted	999	844	-15.52%	
Public S/N Clinic - Surgeries	2,364	2,199	-6.98%	
Public S/N Clinic - Animals Vaccinated	1,405	1,365	-2.85%	
Bordetella	1,303	1,138	-12.66%	
DAPPv	1,288	1,250	-2.95%	
Deworming	178	300	68.54%	
Rabies	1,119	1,074	-4.02%	
Vaccine Clinic - Microchips Implanted	1,591	1,443	-9.30%	
Vaccine Clinic - Animals Vaccinated	11,601	12,264	5.72%	
Bordetella	10,135	8,851	-12.67%	
DAPPv	13,662	14,417	5.53%	
Deworming	7,325	8,007	9.31%	
K9 H3N2	1,659	637	-61.60%	
Rabies	7,749	8,378	8.12%	
Cats	2,891	3,401	17.64%	
Owner Requested Euthanasia	571	570	-0.18%	
Public S/N Clinic - Feline Testing - Cats Tested	36	129	258.33%	
Public S/N Clinic - Microchips Implanted	443	568	28.22%	
Public S/N Clinic - Surgeries	929	1,209	30.14%	
Public S/N Clinic - Animals Vaccinated	796	1,039	30.53%	
Deworming	173	342	97.69%	
FeLV	235	431	83.40%	
FRCPC	781	998	27.78%	
Rabies	730	851	16.58%	
Vaccine Clinic - Microchips Implanted	266	240	-9.77%	
Vaccine Clinic - Animals Vaccinated	1,439	1,736	20.64%	
Deworming	540	845	56.48%	
FeLV	491	501	2.04%	
FRCPC	1,454	1,729	18.91%	
FVRCP	0	53	5,300.00%	
Rabies	1,043	1,283	23.01%	
Others	75	64	-14.67%	
Owner Requested Euthanasia	45	29	-35.56%	
Public S/N Clinic - Surgeries	29	33	13.79%	
Vaccine Clinic - Microchips Implanted	1	2	100.00%	
Vaccine Clinic - Animals Vaccinated	1	1	0.00%	
Rabies	0	1	100.00%	



Current Inventory as of 01/14/2020 18:56

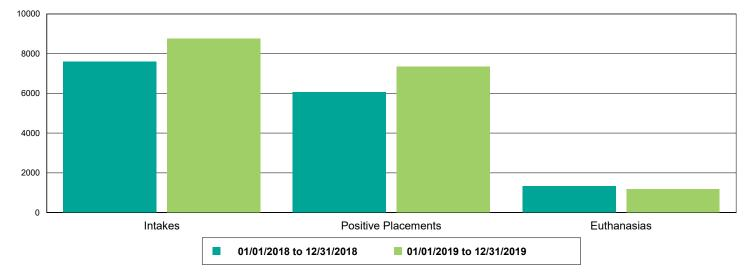
Jurisdictions	628	
Cats	167	
BUNGALOWS	14	
EAC	4	
FOSTER	95	
LIED	53	
OFFSITE	1	
Dogs	401	
BUNGALOWS	92	
EAC	17	
FOSTER	108	
LIED	167	
OFFSITE	6	
WVC	<u>11</u>	
Others	60	
FOSTER	22	
LIED	32	
OFFSITE	5	
TENT	1	



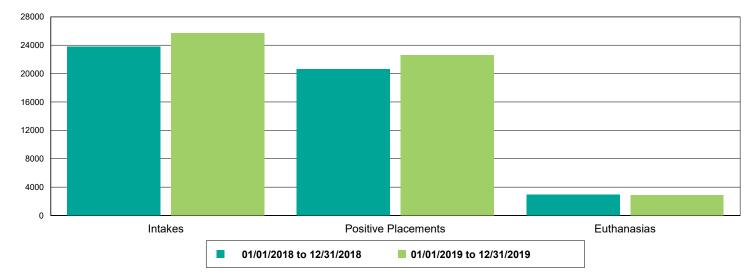


Dog Intakes, Positive Placements, and Euthanasias

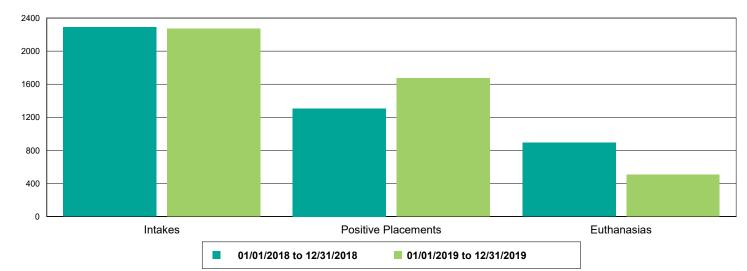
Cat Intakes, Positive Placements, and Euthanasias



Dogs And Cats Intakes, Positive Placements, and Euthanasias







Other Intakes, Positive Placements, and Euthanasias



Live Release, Euthanasia, and Adoption Return Rates

isdictions			
Total			
Live Release Rate	85.16%	87.27%	2.47%
Euthanasia Rate	13.56%	11.60%	-14.48%
Adoption Return Rate	5.41%	5.71%	5.56%
Dogs and Cats			
Live Release Rate	86.53%	87.91%	1.60%
Euthanasia Rate	12.35%	11.13%	-9.82%
Adoption Return Rate	5.54%	5.90%	6.46%
Young (<= 5 mo)			
Live Release Rate	87.46%	89.66%	2.51%
Euthanasia Rate	8.02%	7.27%	-9.39%
Adoption Return Rate	1.32%	2.31%	74.98%
Adult (>= 6 mo)			
Live Release Rate	86.35%	87.52%	1.35%
Euthanasia Rate	13.15%	12.00%	-8.78%
Adoption Return Rate	6.88%	7.14%	3.88%
Dogs			
Live Release Rate	89.50%	89.72%	0.25%
Euthanasia Rate	9.96%	9.85%	-1.10%
Adoption Return Rate	7.25%	7.28%	0.40%
Young (<= 5 mo)			
Live Release Rate	93.75%	95.85%	2.24%
Euthanasia Rate	3.28%	2.85%	-12.93%
Adoption Return Rate	1.60%	2.04%	27.20%
Adult (>= 6 mo)			
Live Release Rate	89.23%	89.27%	0.05%
Euthanasia Rate	10.38%	10.36%	-0.23%
Adoption Return Rate	7.80%	7.83%	0.40%
Cats			
Live Release Rate	80.13%	84.38%	5.30%
Euthanasia Rate	17.49%	13.64%	-22.01%
Adoption Return Rate	2.24%	3.45%	54.15%
Young (<= 5 mo)			
Live Release Rate	85.24%	87.62%	2.79%
Euthanasia Rate	9.69%	8.71%	-10.09%
Adoption Return Rate	1.23%	2.39%	94.64%
Adult (>= 6 mo)			
Live Release Rate	77.20%	82.18%	6.46%
Euthanasia Rate	21.97%	16.99%	-22.68%
Adoption Return Rate	3.39%	4.71%	39.07%
Others			
Live Release Rate	56.83%	72.84%	28.17%
Euthanasia Rate	38.82%	21.97%	-43.40%
Adoption Return Rate	1.57%	1.38%	-12.34%



Young (<= 5 mo)			
Live Release Rate	64.24%	74.40%	15.82%
Euthanasia Rate	32.12%	13.10%	-59.23%
Adoption Return Rate	1.56%	1.20%	-22.89%
Adult (>= 6 mo)			
Live Release Rate	56.26%	72.72%	29.26%
Euthanasia Rate	39.33%	22.67%	-42.36%
Adoption Return Rate	1.57%	1.39%	-11.48%