

### Intake Totals

	01/01/19 to 12/31/19	01/01/20 to 12/31/20	Percent Change
Jurisdictions	27,922	17,957	-35.69%
Dogs	16,904	10,569	-37.48%
Picked up by Animal Control	9,314	6,322	-32.12%
Stray Animals	6,190	4,154	-32.89%
Owner Surrenders	685	379	-44.67%
Confiscations	2,439	1,789	-26.65%
Dropped off at The Animal Foundation	7,590	4,247	-44.04%
Stray Animals	5,585	3,289	-41.11%
Owner Surrenders	1,395	521	-62.65%
Adoption Returns	564	431	-23.58%
Born at TAF	46	6	-86.96%
Cats	8,757	5,767	-34.14%
Picked up by Animal Control	3,481	2,489	-28.50%
Stray Animals	2,377	1,630	-31.43%
Owner Surrenders	311	256	-17.68%
Confiscations	793	603	-23.96%
Dropped off at The Animal Foundation	5,276	3,278	-37.87%
Stray Animals	4,328	2,812	-35.03%
Owner Surrenders	758	344	-54.62%
Adoption Returns	151	81	-46.36%
Born at TAF	39	41	5.13%
Others	2,261	1,621	-28.31%
Picked up by Animal Control	1,446	1,200	-17.01%
Stray Animals	776	807	3.99%
Owner Surrenders	74	146	97.30%
Confiscations	595	247	-58.49%
Born at TAF	1	0	-100.00%
Dropped off at The Animal Foundation	815	421	-48.34%
Stray Animals	582	288	-50.52%
Owner Surrenders	128	96	-25.00%
Adoption Returns	15	21	40.00%
Born at TAF	90	16	-82.22%



### **Outcome Totals**

	01/01/19 to 12/31/19	01/01/20 to 12/31/20	Percent Change
Jurisdictions	27,956	18,103	-35.24%
Dogs	16,957	10,720	-36.78%
Adoption	7,754	4,592	-40.78%
Died	63	38	-39.68%
Euthanasia	1,671	1,016	-39.20%
Missing/Escaped	11	6	-45.45%
Returned to Owner	5,066	3,592	-29.10%
Transfer	2,392	1,476	-38.29%
Cats	8,706	5,742	-34.05%
Adoption	4,378	3,199	-26.93%
Died	161	66	-59.01%
Euthanasia	1,189	718	-39.61%
Missing/Escaped	9	5	-44.44%
Returned to Owner	353	276	-21.81%
RTF	351	238	-32.19%
SNR	1,327	733	-44.76%
Transfer	938	507	-45.95%
Others	2,293	1,641	-28.43%
Adoption	1,087	597	-45.08%
Died	108	68	-37.04%
Euthanasia	504	538	6.75%
Missing/Escaped	11	2	-81.82%
Returned to Owner	161	90	-44.10%
RTF	15	22	46.67%
Transfer	407	324	-20.39%



#### **Foster Statistics**

	01/01/19 to 12/31/19	01/01/20 to 12/31/20	Percent Change
risdictions			
Total			
Animals Sent to Foster	4,059	2,896	-28.65%
Animal Returned from Foster	3,959	2,875	-27.38%
Foster Parents	1,791	1,250	-30.21%
Avg. Time in Foster	31	31	-1.64%
Dogs			
Animals Sent to Foster	1,747	1,154	-33.94%
Animal Returned from Foster	1,713	1,140	-33.45%
Foster Parents	1,276	767	-39.89%
Avg. Time in Foster	20	20	2.19%
Cats			
Animals Sent to Foster	2,091	1,664	-20.42%
Animal Returned from Foster	2,028	1,656	-18.34%
Foster Parents	559	500	-10.55%
Avg. Time in Foster	42	38	-9.99%
Others			
Animals Sent to Foster	221	78	-64.71%
Animal Returned from Foster	218	79	-63.76%
Foster Parents	57	40	-29.82%
Avg. Time in Foster	22	35	62.84%



### Shelter Surgery Totals

	1/1/2019 to 12/31/2019	1/1/2020 to 12/31/2020	Percent Change
urisdictions	15,406	10,086	-34.53%
Dogs	8,161	4,420	-45.84%
Spay/Neuter	8,031	4,323	-46.17%
Adoption	4,673	2,487	-46.78%
Transfer to Partner	896	469	-47.66%
Returned to Owner	1,663	972	-41.55%
Foster	748	363	-51.47%
Other Outcomes	51	32	-37.25%
Other Surgery	130	97	-25.38%
Adoption	37	32	-13.51%
Transfer to Partner	14	12	-14.29%
Returned to Owner	42	21	-50.00%
Foster	27	27	0.00%
Other Outcomes	10	5	-50.00%
Cats	6,930	5,485	-20.85%
Spay/Neuter	6,871	5,437	-20.87%
Adoption	2,922	2,095	-28.30%
Transfer to Partner	98	64	-34.69%
Returned to Owner	62	245	295.16%
SNR	1,329	727	-45.30%
TNR	2,119	2,090	-1.37%
Foster	305	173	-43.28%
Other Outcomes	36	43	19.44%
Other Surgery	59	48	-18.64%
Adoption	8	5	-37.50%
Transfer to Partner	5	5	0.00%
Returned to Owner	15	9	-40.00%
SNR	9	3	-66.67%
TNR	3	5	66.67%
RTF	4	5	25.00%
Foster	13	11	-15.38%
Other Outcomes	2	5	150.00%
Others	315	181	-42.54%
Spay/Neuter	312	179	-42.63%
Adoption	247	140	-43.32%
Transfer to Partner	47	20	-57.45%
Returned to Owner	5	7	40.00%
Foster	7	7	0.00%
Other Outcomes	6	5	-16.67%
Other Surgery	3	2	-33.33%
Adoption	2	2	0.00%
Other Outcomes	1	0	-100.00%

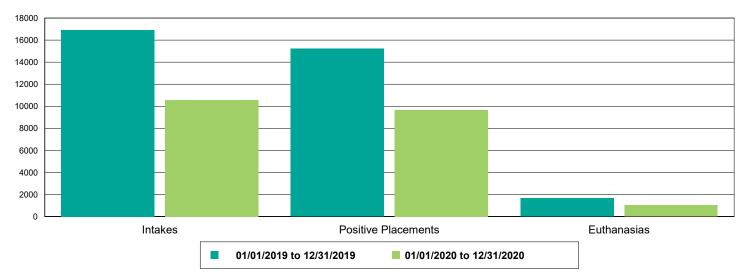


### **Public Services**

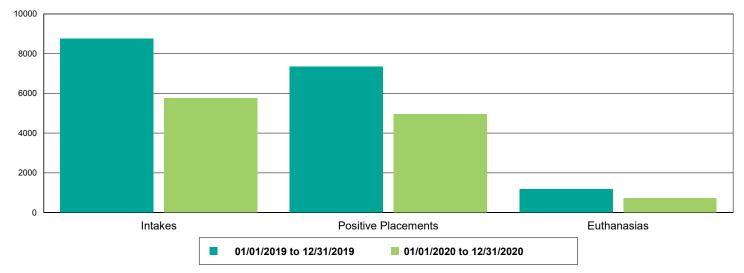
Dogs		01/01/19 to 12/31/19	01/01/20 to 12/31/20	Percent Change	
Public S/N Clinic - Microchips Implanted         843         280         -66.79%           Public S/N Clinic - Surgeries         2,198         834         -62.06%           Public S/N Clinic - Animals Vaccinated         1,364         536         -60.70%           Bordetella         1,138         457         -59.84%           DAPPV         1,250         470         -62.40%           Deworming         300         146         -51.33%           Rabies         1,073         396         -63.09%           Vaccine Clinic - Microchips Implanted         1,448         224         -84.53%           Vaccine Clinic - Animals Vaccinated         12,266         3,109         -74.65%           Bordetella         8,808         1,341         -84.78%           DAPPv         14,355         3,431         -76.10%           Deworming         7,972         1,903         -76.13%           KS H3N2         633         1,781         -78.63%           Rabies         8,336         1,781         -78.63%           Cats         3,383         1,289         -61.90%           Public S/N Clinic - Feline Testing - Cats Tested         128         10         92.19%           Public S/N Clinic - Fel	Dogs	16,303	6,122	-62.45%	
Public S/N Clinic - Surgeries   2,198   834   -62.06%     Public S/N Clinic - Animals Vaccinated   1,364   536   -60.70%     Bordetella   1,138   457   -59.84%     DAPPV   1,250   470   -62.40%     DaPPV   1,250   470   -62.40%     Daworming   300   146   -51.33%     Rabies   1,073   396   -63.09%     Vaccine Clinic - Microchips Implanted   1,448   224   -84.53%     Vaccine Clinic - Animals Vaccinated   12,266   3,109   -74.65%     Bordetella   8,808   1,341   -84.78%     DAPPV   14,355   3,431   -76.10%     DaPPV   14,355   3,431   -76.10%     DaPPV   14,355   3,431   -76.10%     DaWorming   7,972   1,903   -76.13%     K9 H3N2   633   72   -88.63%     Rabies   8,336   1,781   -78.63%     Rabies   8,336   1,781   -78.63%     Public S/N Clinic - Feline Testing - Cats Tested   128   10   -92.19%     Public S/N Clinic - Microchips Implanted   568   114   -79.93%     Public S/N Clinic - Surgeries   1,209   406   -66.42%     Public S/N Clinic - Surgeries   1,209   406   -66.42%     Public S/N Clinic - Animals Vaccinated   1,039   315   -69.68%     Deworming   342   162   -52.63%     FELV   431   36   -91.65%     FRCPC   998   0   -100.00%     Rabies   851   300   -64.75%     Vaccine Clinic - Animals Vaccinated   1,735   324   -81.33%     Vaccine Clinic - Animals Vaccinated   1,735   324   -81.33%     Deworming   844   141   -83.29%     FeLV   495   60   -87.88%     FELVFIV   0   10   1,000.00%     FRCPC   1,764   298   -83.11%     FELVFIV   0   10   1,000.00%     FRCPC   1,764   298   -83.11%     FELVFIV   0   10   1,000.00%     FRCPC   1,764   298   -83.11%     Fellor S/N Clinic - Surgeries   33   0   100.00%     FRCPC   1,764   298   -83.11%     Public S/N Clinic - Microchips Implanted   3   0   100.00%     FRCPC   1,764   298   -83.11%     Public S/N Clinic - Surgeries   33   0   100.00%     FRCPC   1,764   298   -83.11%     Public S/N Clinic - Microchips Implanted   3   0   100.00%	Owner Requested Euthanasia	2,160	2,255	4.40%	
Public S/N Clinic - Animals Vaccinated         1,364         536         -60.70%           Bordetella         1,138         457         -59.84%           DAPPV         1,250         470         -62.40%           Deworning         300         146         -51.33%           Rables         1,073         396         -63.09%           Vaccine Clinic - Microchips Implanted         1,448         224         -84.53%           Vaccine Clinic - Animals Vaccinated         12,266         3,109         -74.65%           Bordetella         8,808         1,341         -84.78%           DAPPV         14,355         3,431         -76.10%           Deworming         7,972         1,903         -76.13%           KS H3N2         633         72         -86.63%           Rabies         8,336         1,781         -78.63%           Cats         3,383         1,289         -81.90%           Cats         3,383         1,289         -81.90%           Public S/N Clinic - Feline Testing - Cats Tested         128         10         -92.19%           Public S/N Clinic - Microchips Implanted         568         114         -79.93%           Public S/N Clinic - Animals Vaccinated	Public S/N Clinic - Microchips Implanted		280	-66.79%	
Bordetella	Public S/N Clinic - Surgeries	· · · · · · · · · · · · · · · · · · ·	834	-62.06%	
DAPPV	Public S/N Clinic - Animals Vaccinated	1,364	536	-60.70%	
Deworning   300	Bordetella	1,138	457	-59.84%	
Rabies	DAPPv	1,250	470	-62.40%	
Vaccine Clinic - Microchips Implanted         1,448         224         -84.53%           Vaccine Clinic - Animals Vaccinated         12,266         3,109         -74.65%           Bordetella         8,808         1,341         -84.78%           DAPPV         14,355         3,431         -76.10%           Deworming         7,972         1,903         -76.13%           K9 H3N2         633         72         -88.63%           Rabies         8,336         1,781         -78.63%           Cats         3,383         1,289         -61.90%           Owner Requested Euthanasia         570         581         1.93%           Public S/N Clinic - Feline Testing - Cats Tested         128         10         -92.19%           Public S/N Clinic - Microchips Implanted         568         114         -79.93%           Public S/N Clinic - Microchips Implanted         568         114         -79.93%           Public S/N Clinic - Animals Vaccinated         1,039         315         -69.68%           Deworming         342         162         -52.63%           FELV         431         36         -91.65%           FRCPC         998         0         -100.00% <th>Deworming</th> <th>300</th> <th>146</th> <th>-51.33%</th> <th></th>	Deworming	300	146	-51.33%	
Vaccine Clinic - Animals Vaccinated         12,266         3,109         -74.65%           Bordetella         8,808         1,341         -94.78%           DAPPV         14,355         3,431         -76.10%           Deworming         7,972         1,903         -76.13%           K9 H3N2         633         72         -88.63%           Rabies         8,336         1,781         -78.63%           Cots         3,383         1,289         -61.90%           Owner Requested Euthanasia         570         581         1,93%           Public S/N Clinic - Feline Testing - Cats Tested         128         10         -92.19%           Public S/N Clinic - Microchips Implanted         568         114         -79.93%           Public S/N Clinic - Surgeries         1,209         406         -66.42%           Public S/N Clinic - Animals Vaccinated         1,039         315         -69.68%           Deworming         342         162         -52.63%           FELV         431         36         -91.65%           FRCPC         998         0         -100.00%           Rabies         851         300         -64.75%           Vaccine Clinic - Animals Vacci	Rabies	1,073	396	-63.09%	
Bordetella   8,808   1,341   -84.78%	Vaccine Clinic - Microchips Implanted	1,448	224	-84.53%	
DAPPV	Vaccine Clinic - Animals Vaccinated	12,266	3,109	-74.65%	
Deworming   7,972   1,903   -76.13%   K9 H3N2   633   72   -88.63%   Rabies   8,336   1,781   -78.63%   Rabies   8,336   1,781   -78.63%   Rabies   8,336   1,781   -78.63%   Rabies   8,336   1,781   -78.63%   Rabies   8,338   1,289   -61.90%   Rabies   750   581   1.93%   Rabies   750   581   1.93%   Rabies   750   7581   1.93%   Rabies   7581   1.93%   Rabies   7581   1.93%   Rabies   7581   1.93%   1.039   1.00.00%   Rabies   7581   1.039   1.00.00%   1	Bordetella	8,808	1,341	-84.78%	
Rabies   R	DAPPv	14,355	3,431	-76.10%	
Rabies         8,336         1,781         -78.63%           Cats         3,383         1,289         -61.90%           Owner Requested Euthanasia         570         581         1.93%           Public S/N Clinic - Feline Testing - Cats Tested         128         10         -92.19%           Public S/N Clinic - Microchips Implanted         568         114         -79.93%           Public S/N Clinic - Surgeries         1,209         406         -66.42%           Public S/N Clinic - Animals Vaccinated         1,039         315         -69.68%           Public S/N Clinic - Animals Vaccinated         1,039         315         -69.68%           Public S/N Clinic - Animals Vaccinated         1,039         315         -69.68%           FeLV         431         36         -91.65%           FRCPC         998         0         -100.00%           Rabies         851         300         -64.75%           Vaccine Clinic - Microchips Implanted         231         35         -84.85%           Vaccine Clinic - Animals Vaccinated         1,735         324         -81.33%           Deworming         844         141         -83.29%           FeLV         495         60         -87.88%	Deworming	7,972	1,903	-76.13%	
Cats         3,383         1,289         -61.90%           Owner Requested Euthanasia         570         581         1,93%           Public S/N Clinic - Feline Testing - Cats Tested         128         10         -92.19%           Public S/N Clinic - Microchips Implanted         568         114         -79.93%           Public S/N Clinic - Surgeries         1,209         406         -66.42%           Public S/N Clinic - Animals Vaccinated         1,039         315         -69.68%           Deworming         342         162         -52.63%           FeLV         431         36         -91.65%           FRCPC         998         0         -100.00%           Rabies         851         300         -64.75%           Vaccine Clinic - Microchips Implanted         231         35         -84.85%           Vaccine Clinic - Animals Vaccinated         1,735         324         -81.33%           Deworming         844         141         -83.29%           FeLV         495         60         -87.88%           FELV/FIV         0         10         1,000.00%           FRCPC         1,764         298         -83.11%           Rabies         1,282         2	K9 H3N2	633	72	-88.63%	
Owner Requested Euthanasia         570         581         1.93%           Public S/N Clinic - Feline Testing - Cats Tested         128         10         -92.19%           Public S/N Clinic - Microchips Implanted         568         114         -79.93%           Public S/N Clinic - Surgeries         1,209         406         -66.42%           Public S/N Clinic - Animals Vaccinated         1,039         315         -69.68%           Deworming         342         162         -52.63%           FeLV         431         36         -91.65%           FRCPC         998         0         -100.00%           Rabies         851         300         -64.75%           Vaccine Clinic - Microchips Implanted         231         35         -84.85%           Vaccine Clinic - Animals Vaccinated         1,735         324         -81.33%           Deworming         844         141         -83.29%           FeLV         495         60         -87.88%           FELV/FIV         0         10         1,000.00%           FRCPC         1,764         298         -83.11%           Rabies         1,282         233         -81.83%           Owner Requested Euthanasia         29 </th <th>Rabies</th> <td>8,336</td> <td>1,781</td> <td>-78.63%</td> <td></td>	Rabies	8,336	1,781	-78.63%	
Public S/N Clinic - Feline Testing - Cats Tested         128         10         -92.19%           Public S/N Clinic - Microchips Implanted         568         114         -79.93%           Public S/N Clinic - Surgeries         1,209         406         -66.42%           Public S/N Clinic - Animals Vaccinated         1,039         315         -69.68%           Deworming         342         162         -52.63%           FeLV         431         36         -91.65%           FRCPC         998         0         -100.00%           Rabies         851         300         -64.75%           Vaccine Clinic - Microchips Implanted         231         35         -84.85%           Vaccine Clinic - Animals Vaccinated         1,735         324         -81.33%           Deworming         844         141         -83.29%           FeLV         495         60         -87.88%           FELV/FIV         0         10         1,000.00%           FRCPC         1,764         298         -83.11%           Rabies         1,282         233         -81.83%           Others         65         32         -50.77%           Owner Requested Euthanasia         29         32 </th <th>Cats</th> <th>3,383</th> <th>1,289</th> <th>-61.90%</th> <th></th>	Cats	3,383	1,289	-61.90%	
Public S/N Clinic - Microchips Implanted         568         114         -79.93%           Public S/N Clinic - Surgeries         1,209         406         -66.42%           Public S/N Clinic - Animals Vaccinated         1,039         315         -69.68%           Deworming         342         162         -52.63%           FeLV         431         36         -91.65%           FRCPC         998         0         -100.00%           Rabies         851         300         -64.75%           Vaccine Clinic - Microchips Implanted         231         35         -84.85%           Vaccine Clinic - Animals Vaccinated         1,735         324         -81.33%           Deworming         844         141         -83.29%           FeLV         495         60         -87.88%           FELV/FIV         0         10         1,000.00%           FRCPC         1,764         298         -83.11%           Rabies         1,282         233         -81.83%           Others         65         32         -50.77%           Owner Requested Euthanasia         29         32         10.34%           Public S/N Clinic - Surgeries         33         0         -100.0	Owner Requested Euthanasia	570	581	1.93%	
Public S/N Clinic - Surgeries         1,209         406         -66.42%           Public S/N Clinic - Animals Vaccinated         1,039         315         -69.68%           Deworming         342         162         -52.63%           FeLV         431         36         -91.65%           FRCPC         998         0         -100.00%           Rabies         851         300         -64.75%           Vaccine Clinic - Microchips Implanted         231         35         -84.85%           Vaccine Clinic - Animals Vaccinated         1,735         324         -81.33%           Deworming         844         141         -83.29%           FeLV         495         60         -87.88%           FELV/FIV         0         10         1,000.00%           FRCPC         1,764         298         -83.11%           Rabies         1,282         233         -81.83%           Others         65         32         -50.77%           Owner Requested Euthanasia         29         32         10.34%           Public S/N Clinic - Surgeries         33         0         -100.00%           Vaccine Clinic - Microchips Implanted         3         0         -100.00% <th>Public S/N Clinic - Feline Testing - Cats Tested</th> <th>128</th> <th>10</th> <th>-92.19%</th> <th></th>	Public S/N Clinic - Feline Testing - Cats Tested	128	10	-92.19%	
Public S/N Clinic - Animals Vaccinated         1,039         315         -69.68%           Deworming         342         162         -52.63%           FeLV         431         36         -91.65%           FRCPC         998         0         -100.00%           Rabies         851         300         -64.75%           Vaccine Clinic - Microchips Implanted         231         35         -84.85%           Vaccine Clinic - Animals Vaccinated         1,735         324         -81.33%           Deworming         844         141         -83.29%           FeLV         495         60         -87.88%           FELV/FIV         0         10         1,000.00%           FRCPC         1,764         298         -83.11%           Rabies         1,282         233         -81.83%           Others         65         32         -50.77%           Owner Requested Euthanasia         29         32         10.34%           Public S/N Clinic - Surgeries         33         0         -100.00%           Vaccine Clinic - Microchips Implanted         3         0         -100.00%	Public S/N Clinic - Microchips Implanted	568	114	-79.93%	
Deworming         342         162         -52.63%           FeLV         431         36         -91.65%           FRCPC         998         0         -100.00%           Rabies         851         300         -64.75%           Vaccine Clinic - Microchips Implanted         231         35         -84.85%           Vaccine Clinic - Animals Vaccinated         1,735         324         -81.33%           Deworming         844         141         -83.29%           FeLV         495         60         -87.88%           FELV/FIV         0         10         1,000.00%           FRCPC         1,764         298         -83.11%           Rabies         1,282         233         -81.83%           Others         65         32         -50.77%           Owner Requested Euthanasia         29         32         10.34%           Public S/N Clinic - Surgeries         33         0         -100.00%           Vaccine Clinic - Microchips Implanted         3         0         -100.00%	Public S/N Clinic - Surgeries	1,209	406	-66.42%	
FeLV         431         36         -91.65%           FRCPC         998         0         -100.00%           Rabies         851         300         -64.75%           Vaccine Clinic - Microchips Implanted         231         35         -84.85%           Vaccine Clinic - Animals Vaccinated         1,735         324         -81.33%           Deworming         844         141         -83.29%           FeLV         495         60         -87.88%           FELV/FIV         0         10         1,000.00%           FRCPC         1,764         298         -83.11%           Rabies         1,282         233         -81.83%           Others         65         32         -50.77%           Owner Requested Euthanasia         29         32         10.34%           Public S/N Clinic - Surgeries         33         0         -100.00%           Vaccine Clinic - Microchips Implanted         3         0         -100.00%	Public S/N Clinic - Animals Vaccinated	1,039	315	-69.68%	
FRCPC         998         0         -100.00%           Rabies         851         300         -64.75%           Vaccine Clinic - Microchips Implanted         231         35         -84.85%           Vaccine Clinic - Animals Vaccinated         1,735         324         -81.33%           Deworming         844         141         -83.29%           FeLV         495         60         -87.88%           FELV/FIV         0         10         1,000.00%           FRCPC         1,764         298         -83.11%           Rabies         1,282         233         -81.83%           Others         65         32         -50.77%           Owner Requested Euthanasia         29         32         10.34%           Public S/N Clinic - Surgeries         33         0         -100.00%           Vaccine Clinic - Microchips Implanted         3         0         -100.00%	Deworming	342	162	-52.63%	
Rabies         851         300         -64.75%           Vaccine Clinic - Microchips Implanted         231         35         -84.85%           Vaccine Clinic - Animals Vaccinated         1,735         324         -81.33%           Deworming         844         141         -83.29%           FeLV         495         60         -87.88%           FELV/FIV         0         10         1,000.00%           FRCPC         1,764         298         -83.11%           Rabies         1,282         233         -81.83%           Others         65         32         -50.77%           Owner Requested Euthanasia         29         32         10.34%           Public S/N Clinic - Surgeries         33         0         -100.00%           Vaccine Clinic - Microchips Implanted         3         0         -100.00%	FeLV	431	36	-91.65%	
Vaccine Clinic - Microchips Implanted         231         35         -84.85%           Vaccine Clinic - Animals Vaccinated         1,735         324         -81.33%           Deworming         844         141         -83.29%           FeLV         495         60         -87.88%           FELV/FIV         0         10         1,000.00%           FRCPC         1,764         298         -83.11%           Rabies         1,282         233         -81.83%           Others         65         32         -50.77%           Owner Requested Euthanasia         29         32         10.34%           Public S/N Clinic - Surgeries         33         0         -100.00%           Vaccine Clinic - Microchips Implanted         3         0         -100.00%	FRCPC	998	0	-100.00%	
Vaccine Clinic - Animals Vaccinated         1,735         324         -81.33%           Deworming         844         141         -83.29%           FeLV         495         60         -87.88%           FELV/FIV         0         10         1,000.00%           FRCPC         1,764         298         -83.11%           Rabies         1,282         233         -81.83%           Others         65         32         -50.77%           Owner Requested Euthanasia         29         32         10.34%           Public S/N Clinic - Surgeries         33         0         -100.00%           Vaccine Clinic - Microchips Implanted         3         0         -100.00%	Rabies	851	300	-64.75%	
Deworming         844         141         -83.29%           FeLV         495         60         -87.88%           FELV/FIV         0         10         1,000.00%           FRCPC         1,764         298         -83.11%           Rabies         1,282         233         -81.83%           Others         65         32         -50.77%           Owner Requested Euthanasia         29         32         10.34%           Public S/N Clinic - Surgeries         33         0         -100.00%           Vaccine Clinic - Microchips Implanted         3         0         -100.00%	Vaccine Clinic - Microchips Implanted	231	35	-84.85%	
FeLV         495         60         -87.88%           FELV/FIV         0         10         1,000.00%           FRCPC         1,764         298         -83.11%           Rabies         1,282         233         -81.83%           Others         65         32         -50.77%           Owner Requested Euthanasia         29         32         10.34%           Public S/N Clinic - Surgeries         33         0         -100.00%           Vaccine Clinic - Microchips Implanted         3         0         -100.00%	Vaccine Clinic - Animals Vaccinated	1,735	324	-81.33%	
FELV/FIV         0         10         1,000.00%           FRCPC         1,764         298         -83.11%           Rabies         1,282         233         -81.83%           Others         65         32         -50.77%           Owner Requested Euthanasia         29         32         10.34%           Public S/N Clinic - Surgeries         33         0         -100.00%           Vaccine Clinic - Microchips Implanted         3         0         -100.00%	Deworming	844	141	-83.29%	
FRCPC         1,764         298         -83.11%           Rabies         1,282         233         -81.83%           Others         65         32         -50.77%           Owner Requested Euthanasia         29         32         10.34%           Public S/N Clinic - Surgeries         33         0         -100.00%           Vaccine Clinic - Microchips Implanted         3         0         -100.00%	FeLV	495	60	-87.88%	
Rabies         1,282         233         -81.83%           Others         65         32         -50.77%           Owner Requested Euthanasia         29         32         10.34%           Public S/N Clinic - Surgeries         33         0         -100.00%           Vaccine Clinic - Microchips Implanted         3         0         -100.00%	FELV/FIV	0	10	1,000.00%	
Others         65         32         -50.77%           Owner Requested Euthanasia         29         32         10.34%           Public S/N Clinic - Surgeries         33         0         -100.00%           Vaccine Clinic - Microchips Implanted         3         0         -100.00%	FRCPC	1,764	298	-83.11%	
Owner Requested Euthanasia         29         32         10.34%           Public S/N Clinic - Surgeries         33         0         -100.00%           Vaccine Clinic - Microchips Implanted         3         0         -100.00%	Rabies	1,282	233	-81.83%	
Owner Requested Euthanasia         29         32         10.34%           Public S/N Clinic - Surgeries         33         0         -100.00%           Vaccine Clinic - Microchips Implanted         3         0         -100.00%	Others	65	32	-50.77%	
Vaccine Clinic - Microchips Implanted 3 0 -100.00%					
Vaccine Clinic - Microchips Implanted 3 0 -100.00%		33	0	-100.00%	
		3	0	-100.00%	
	Vaccine Clinic - Animals Vaccinated	1	0	-100.00%	
Rabies 1 0 -100.00%	Rabies	1	0	-100.00%	



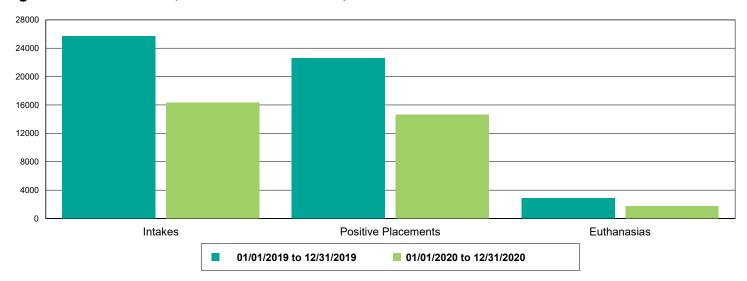
### Dog Intakes, Positive Placements, and Euthanasias



### Cat Intakes, Positive Placements, and Euthanasias

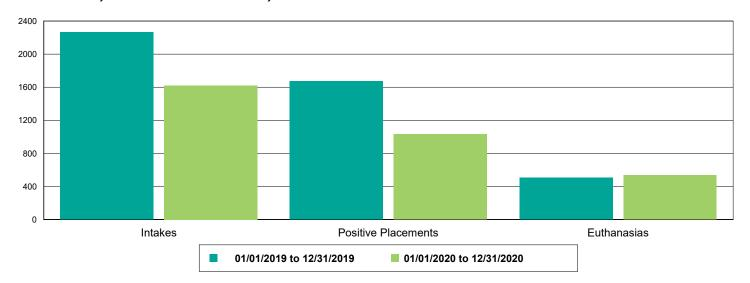


### Dogs And Cats Intakes, Positive Placements, and Euthanasias





### Other Intakes, Positive Placements, and Euthanasias





### Live Release, Euthanasia, and Adoption Return Rates

	01/01/19 to 12/31/19	01/01/20 to 12/31/20	Percent Change
urisdictions			
Total			
Live Release Rate	86.67%	86.43%	-0.28%
Euthanasia Rate	12.03%	12.55%	4.30%
Adoption Return Rate	5.52%	6.35%	15.07%
Dogs and Cats			
Live Release Rate	87.90%	88.77%	0.98%
Euthanasia Rate	11.14%	10.53%	-5.48%
Adoption Return Rate	5.89%	6.57%	11.51%
Young (<= 5 mo)			
Live Release Rate	89.65%	93.84%	4.67%
Euthanasia Rate	7.27%	4.55%	-37.36%
Adoption Return Rate	2.31%	1.55%	-32.68%
Adult (>= 6 mo)			
Live Release Rate	87.51%	87.58%	0.08%
Euthanasia Rate	12.01%	11.93%	-0.64%
Adoption Return Rate	7.13%	8.78%	23.07%
Dogs			
Live Release Rate	89.71%	90.11%	0.45%
Euthanasia Rate	9.85%	9.48%	-3.82%
Adoption Return Rate	7.27%	9.39%	29.04%
Young (<= 5 mo)			
Live Release Rate	95.84%	94.84%	-1.05%
Euthanasia Rate	2.86%	3.87%	35.39%
Adoption Return Rate	2.04%	2.82%	38.22%
Adult (>= 6 mo)			
Live Release Rate	89.26%	89.78%	0.58%
Euthanasia Rate	10.37%	9.87%	-4.80%
Adoption Return Rate	7.82%	10.06%	28.57%
Cats			
Live Release Rate	84.39%	86.26%	2.21%
Euthanasia Rate	13.66%	12.50%	-8.44%
Adoption Return Rate	3.45%	2.53%	-26.59%
Young (<= 5 mo)			
Live Release Rate	87.62%	93.56%	6.77%
Euthanasia Rate	8.71%	4.75%	-45.49%
Adoption Return Rate	2.39%	1.28%	-46.54%
Adult (>= 6 mo)			
Live Release Rate	82.19%	80.94%	-1.52%
Euthanasia Rate	17.02%	18.16%	6.70%
Adoption Return Rate	4.71%	4.50%	-4.46%
Others			
Live Release Rate	72.83%	62.95%	-13.57%
Euthanasia Rate	21.98%	32.78%	49.16%
Adoption Return Rate	1.38%	3.52%	154.91%



Young (<= 5 mo)			
Live Release Rate	74.40%	77.34%	3.95%
Euthanasia Rate	13.10%	11.72%	-10.51%
Adoption Return Rate	1.20%	1.67%	38.33%
Adult (>= 6 mo)			
Live Release Rate	72.71%	61.73%	-15.09%
Euthanasia Rate	22.68%	34.57%	52.40%
Adoption Return Rate	1.39%	3.72%	167.09%