

Intake Totals

	02/01/22 to 02/28/22	02/01/23 to 02/28/23	Percent Change
lurisdictions	1,575	1,445	-8.25%
Dogs	1,018	944	-7.27%
Picked up by Animal Control	623	761	22.15%
Stray Animals	396	510	28.79%
Owner Surrenders	44	90	104.55%
Confiscations	183	161	-12.02%
Dropped off at The Animal Foundation	395	183	-53.67%
Stray Animals	303	112	-63.04%
Owner Surrenders	64	51	-20.31%
Adoption Returns	26	20	-23.08%
Born at TAF	2	0	-100.00%
Cats	356	387	8.71%
Picked up by Animal Control	186	291	56.45%
Stray Animals	124	155	25.00%
Owner Surrenders	7	18	157.14%
Confiscations	55	118	114.55%
Dropped off at The Animal Foundation	170	96	-43.53%
Stray Animals	143	77	-46.15%
Owner Surrenders	25	17	-32.00%
Adoption Returns	2	2	0.00%
Others	201	114	-43.28%
Picked up by Animal Control	111	98	-11.71%
Stray Animals	75	41	-45.33%
Owner Surrenders	14	6	-57.14%
Confiscations	22	51	131.82%
Dropped off at The Animal Foundation	90	16	-82.22%
Stray Animals	51	10	-80.39%
Owner Surrenders	8	6	-25.00%
Adoption Returns	4	0	-100.00%
Born at TAF	27	0	-100.00%



Outcome Totals

	02/01/22 to 02/28/22	02/01/23 to 02/28/23	Percent Change
urisdictions	1,812	1,391	-23.23%
Dogs	1,046	933	-10.80%
Adoption	468	359	-23.29%
Died	5	2	-60.00%
Euthanasia	107	157	46.73%
Missing/Escaped	9	2	-77.78%
Returned to Owner	312	270	-13.46%
Transfer	145	143	-1.38%
Cats	533	343	-35.65%
Adoption	276	146	-47.10%
Died	7	9	28.57%
Euthanasia	54	54	0.00%
Missing/Escaped	2	2	0.00%
Returned to Owner	36	19	-47.22%
RTF	24	14	-41.67%
SNR	90	67	-25.56%
Transfer	44	32	-27.27%
Others	233	115	-50.64%
Adoption	153	55	-64.05%
Died	6	2	-66.67%
Euthanasia	36	15	-58.33%
Missing/Escaped	2	0	-100.00%
Returned to Owner	8	38	375.00%
Transfer	28	5	-82.14%



Foster Statistics

	02/01/22 to 02/28/22	02/01/23 to 02/28/23	Percent Change
risdictions			
Total			
Animals Sent to Foster	115	117	1.74%
Animal Returned from Foster	154	95	-38.31%
Foster Parents	59	66	11.86%
Avg. Time in Foster	107	65	-39.23%
Dogs			
Animals Sent to Foster	47	68	44.68%
Animal Returned from Foster	46	50	8.70%
Foster Parents	38	49	28.95%
Avg. Time in Foster	54	29	-47.63%
Cats			
Animals Sent to Foster	25	49	96.00%
Animal Returned from Foster	94	39	-58.51%
Foster Parents	12	19	58.33%
Avg. Time in Foster	146	88	-40.19%
Others			
Animals Sent to Foster	43	0	-100.00%
Animal Returned from Foster	14	6	-57.14%
Foster Parents	10	0	-100.00%
Avg. Time in Foster	17	225	1,219.60%

Foster to Adopt Statistics

io Auopi Sialistics			
	02/01/22 to 02/28/22	02/01/23 to 02/28/23	Percent Change
lurisdictions			
Total			
Animals Sent to Foster to Adopt	220	9	-95.91%
Animal Returned from Foster to Adopt	400	28	-93.00%
Foster to Adopt Parents	213	9	-95.77%
Avg. Time in Foster to Adopt	92	220	139.48%
Dogs			
Animals Sent to Foster to Adopt	173	6	-96.53%
Animal Returned from Foster to Adopt	272	18	-93.38%
Foster to Adopt Parents	171	6	-96.49%
Avg. Time in Foster to Adopt	91	189	107.67%
Cats			
Animals Sent to Foster to Adopt	40	3	-92.50%
Animal Returned from Foster to Adopt	122	10	-91.80%
Foster to Adopt Parents	35	3	-91.43%
Avg. Time in Foster to Adopt	91	277	205.62%



Others			
Animals Sent to Foster to Adopt	7	0	-100.00%
Animal Returned from Foster to Adopt	6	0	-100.00%
Foster to Adopt Parents	7	0	-100.00%
Avg. Time in Foster to Adopt	169	0	-100.00%

Shelter Surgery Totals

	2/1/2022 to 2/28/2022	2/1/2023 to 2/28/2023	Percent Change
Jurisdictions	464	664	43.10%
Dogs	301	450	49.50%
Spay/Neuter	301	449	49.17%
Adoption	115	237	106.09%
Transfer to Partner	32	48	50.00%
Returned to Owner	120	121	0.83%
Foster	20	17	-15.00%
Other Outcomes	14	26	85.71%
Other Surgery	0	1	100.00%
Adoption	0	1	100.00%
Cats	129	206	59.69%
Spay/Neuter	129	206	59.69%
Adoption	21	86	309.52%
Transfer to Partner	3	6	100.00%
Returned to Owner	7	4	-42.86%
SNR	89	50	-43.82%
TNR	5	25	400.00%
Foster	1	28	2700.00%
Other Outcomes	3	7	133.33%
Others	34	8	-76.47%
Spay/Neuter	34	8	-76.47%
Adoption	30	6	-80.00%
Transfer to Partner	4	1	-75.00%
Foster	0	1	100.00%

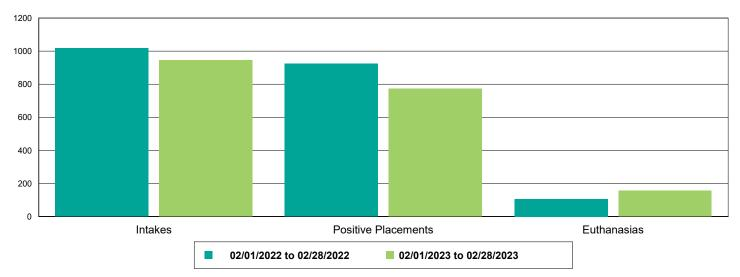


Public Services

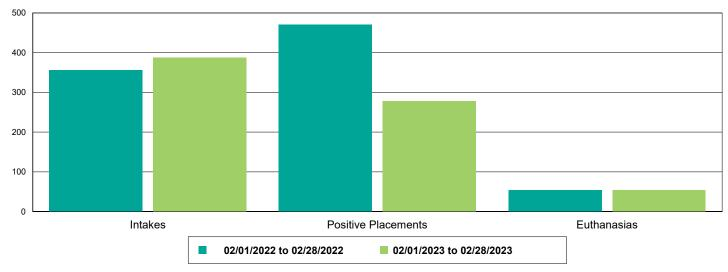
	02/01/22 to 02/28/22	02/01/23 to 02/28/23	Percent Change	
Dogs	7	133	1,800.00%	
Owner Requested Euthanasia	6	61	916.67%	
Public S/N Clinic - Microchips Implanted	0	1	100.00%	
Public S/N Clinic - Surgeries	0	2	200.00%	
Public S/N Clinic - Animals Vaccinated	0	1	100.00%	
Bordetella	0	1	100.00%	
DAPPv	0	1	100.00%	
Rabies	0	1	100.00%	
Vaccine Clinic - Animals Vaccinated	1	70	6,900.00%	
Bordetella	1	42	4,100.00%	
DAPPv	1	66	6,500.00%	
DEWORM	0	33	3,300.00%	
MICROCHIP	0	12	1,200.00%	
Rabies	1	42	4,100.00%	
Cats	5	22	340.00%	
Owner Requested Euthanasia	5	13	160.00%	
Vaccine Clinic - Animals Vaccinated	0	9	900.00%	
DEWORM	0	3	300.00%	
FRCPC	0	9	900.00%	
Rabies	0	7	700.00%	
Others	1	1	0.00%	
Owner Requested Euthanasia	2	0	-100.00%	



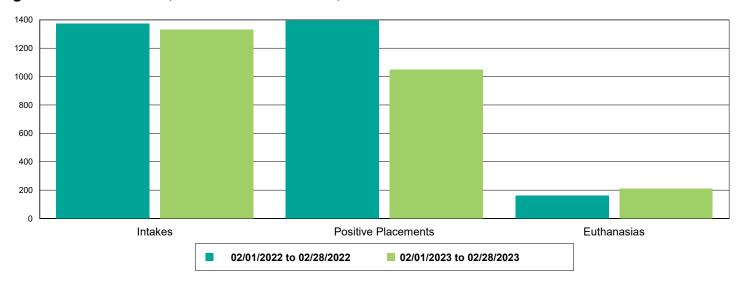
Dog Intakes, Positive Placements, and Euthanasias



Cat Intakes, Positive Placements, and Euthanasias

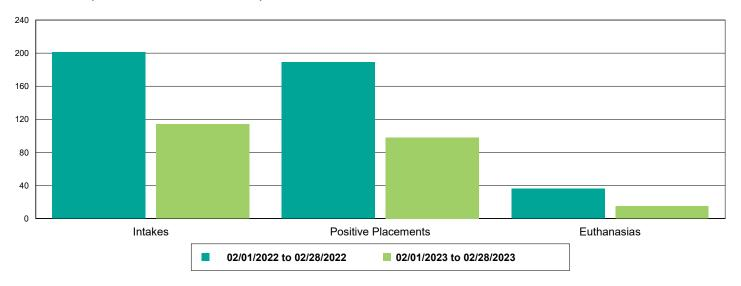


Dogs And Cats Intakes, Positive Placements, and Euthanasias





Other Intakes, Positive Placements, and Euthanasias





Live Release, Euthanasia, and Adoption Return Rates

	02/01/22 to 02/28/22	02/01/23 to 02/28/23	Percent Change
risdictions			
Total			
Live Release Rate	87.42%	82.53%	-5.59%
Euthanasia Rate	10.87%	16.25%	49.44%
Adoption Return Rate	3.57%	3.93%	10.12%
Dogs and Cats			
Live Release Rate	88.35%	82.29%	-6.86%
Euthanasia Rate	10.20%	16.54%	62.18%
Adoption Return Rate	3.76%	4.36%	15.76%
Young (<= 5 mo)			
Live Release Rate	90.74%	88.52%	-2.44%
Euthanasia Rate	7.41%	6.56%	-11.48%
Adoption Return Rate	0.00%	0.00%	0.00%
Adult (>= 6 mo)			
Live Release Rate	88.17%	81.63%	-7.42%
Euthanasia Rate	10.40%	17.59%	69.13%
Adoption Return Rate	4.10%	4.98%	21.41%
Dogs			
Live Release Rate	88.43%	82.74%	-6.43%
Euthanasia Rate	10.23%	16.83%	64.50%
Adoption Return Rate	5.56%	5.57%	0.28%
Young (<= 5 mo)			
Live Release Rate	87.50%	98.15%	12.17%
Euthanasia Rate	12.50%	1.85%	-85.19%
Adoption Return Rate	0.00%	0.00%	0.00%
Adult (>= 6 mo)	00.470/	04.000/	7.540/
Live Release Rate	88.47% 10.14%	81.80% 17.75%	-7.54% 75.04%
Euthanasia Rate Adoption Return Rate	5.80%	5.97%	2.87%
	3.00 /0	3.91 /6	2.07 /6
Cats	20.420/	24.050/	0.000/
Live Release Rate	88.18%	81.05%	-8.09%
Euthanasia Rate	10.13%	15.74%	55.39%
Adoption Return Rate	0.72%	1.37%	89.04%
Young (<= 5 mo)			
Live Release Rate	92.65%	80.88%	-12.70%
Euthanasia Rate	4.41%	10.29%	133.33%
Adoption Return Rate	0.00%	0.00%	0.00%
Adult (>= 6 mo)			
Live Release Rate	87.53%	81.09%	-7.35%
Euthanasia Rate	10.97%	17.09%	55.83%
Adoption Return Rate	0.85%	1.87%	119.63%



Others			
Live Release Rate	81.12%	85.22%	5.06%
Euthanasia Rate	15.45%	13.04%	-15.58%
Adoption Return Rate	2.61%	0.00%	-100.00%
Young (<= 5 mo)			
Live Release Rate	61.11%	100.00%	63.64%
Euthanasia Rate	22.22%	0.00%	-100.00%
Adoption Return Rate	0.00%	0.00%	0.00%
Adult (>= 6 mo)			
Live Release Rate	82.79%	85.09%	2.77%
Euthanasia Rate	14.88%	13.16%	-11.60%
Adoption Return Rate	2.80%	0.00%	-100.00%