

#### Intake Totals

	01/01/22 to 12/31/22	01/01/23 to 12/31/23	Percent Change
risdictions			
Total	24,215	22,208	-8.29%
Dogs and Cats	21,561	19,693	-8.66%
Picked up by Animal Control	11,741	15,407	31.22%
Stray Animals	7,572	10,143	33.95%
Owner Surrenders	1,016	1,541	51.67%
Confiscations	3,147	3,723	18.30%
Born at TAF	6	0	-100.00%
Dropped off at The Animal Foundation	9,820	4,286	-56.35%
Stray Animals	7,772	2,808	-63.87%
Owner Surrenders	1,425	1,139	-20.07%
Adoption Returns	481	236	-50.94%
Born at TAF	142	103	-27.46%
Dogs	13,569	13,623	0.40%
Picked up by Animal Control	8,332	11,201	34.43%
Stray Animals	5,320	7,324	37.67%
Owner Surrenders	706	1,115	57.93%
Confiscations	2,306	2,762	19.77%
Dropped off at The Animal Foundation	5,237	2,422	-53.75%
Stray Animals	3,784	1,384	-63.42%
Owner Surrenders	968	793	-18.08%
Adoption Returns	408	205	-49.75%
Born at TAF	77	40	-48.05%
Cats	7,992	6,070	-24.05%
Picked up by Animal Control	3,409	4,206	23.38%
Stray Animals	2,252	2,819	25.18%
Owner Surrenders	310	426	37.42%
Confiscations	841	961	14.27%
Born at TAF	6	0	-100.00%
Dropped off at The Animal Foundation	4,583	1,864	-59.33%
Stray Animals	3,988	1,424	-64.29%
Owner Surrenders	457	346	-24.29%
Adoption Returns	73	31	-57.53%
Born at TAF	65	63	-3.08%
Others	2,654	2,515	-5.24%
Picked up by Animal Control	1,665	1,964	17.96%
Stray Animals	882	784	-11.11%
Owner Surrenders	89	210	135.96%
Confiscations	694	970	39.77%
Dropped off at The Animal Foundation	989	551	-44.29%
Stray Animals	616	221	-64.12%
Owner Surrenders	228	158	-30.70%
Adoption Returns	33	5	-84.85%
Born at TAF	112	167	49.11%



#### **Outcome Totals**

	01/01/22 to 12/31/22	01/01/23 to 12/31/23	Percent Change
urisdictions			
Total	25,218	22,040	-12.60%
Dogs and Cats	22,452	19,562	-12.87%
Adoption	9,825	8,211	-16.43%
Died	209	238	13.88%
Euthanasia	3,693	3,882	5.12%
Missing/Escaped	128	41	-67.97%
Returned to Owner	4,227	3,825	-9.51%
RTF	312	184	-41.03%
SNR	1,394	884	-36.59%
Transfer	2,664	2,297	-13.78%
Dogs	14,125	13,527	-4.23%
Adoption	5,788	5,187	-10.38%
Died	42	60	42.86%
Euthanasia	2,261	2,752	21.72%
Missing/Escaped	88	26	-70.45%
Returned to Owner	3,900	3,548	-9.03%
Transfer	2,046	1,954	-4.50%
Cats	8,327	6,035	-27.52%)
Adoption	4,037	3,024	-25.09%
Died	167	178	6.59%
Euthanasia	1,432	1,130	-21.09%
Missing/Escaped	40	15	-62.50%
Returned to Owner	327	277	-15.29%
RTF	312	184	-41.03%
SNR	1,394	884	-36.59%
Transfer	618	343	-44.50%
Others	2,766	2,478	-10.41%)
Adoption	1,642	1,133	-31.00%
Died	133	223	67.67%
Euthanasia	512	653	27.54%
Missing/Escaped	14	7	-50.00%
Returned to Owner	121	166	37.19%
RTF	46	27	-41.30%
Transfer	298	269	-9.73%



#### **Foster Statistics**

	01/01/22 to 12/31/22	01/01/23 to 12/31/23	Percent Change
urisdictions			
Total			
Animals Sent to Foster	2,542	2,508	-1.34%
Animal Returned from Foster	2,455	2,310	-5.91%
Foster Parents	846	914	8.04%
Avg. Time in Foster	84	69	-18.36%
Dogs			
Animals Sent to Foster	697	1,067	53.08%
Animal Returned from Foster	622	966	55.31%
Foster Parents	421	596	41.57%
Avg. Time in Foster	49	46	-5.91%
Cats			
Animals Sent to Foster	1,713	1,325	-22.65%
Animal Returned from Foster	1,717	1,231	-28.31%
Foster Parents	435	348	-20.00%
Avg. Time in Foster	99	89	-10.27%
Others			
Animals Sent to Foster	132	116	-12.12%
Animal Returned from Foster	116	113	-2.59%
Foster Parents	31	18	-41.94%
Avg. Time in Foster	51	42	-17.92%



#### Shelter Surgery Totals

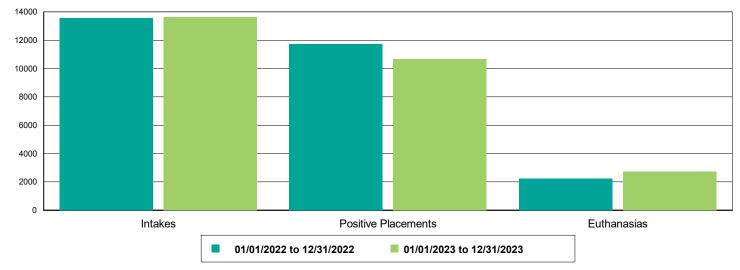
	1/1/2022 to 12/31/2022	1/1/2023 to 12/31/2023	Percent Change
I Jurisdictions	9,218	9,949	7.93%
Dogs	5,490	6,310	14.94%
Spay/Neuter	5,473	6,293	14.98%
Adoption	3,199	3,521	10.07%
Transfer to Partner	323	643	99.07%
Returned to Owner	1,578	1,655	4.88%
Foster	248	371	49.60%
Other Outcomes	125	103	-17.60%
Other Surgery	17	17	0.00%
Adoption	5	5	0.00%
Transfer to Partner	1	0	-100.00%
Returned to Owner	10	8	-20.00%
Foster	0	4	400.00%
Other Outcomes	1	0	-100.00%
Cats	3,489	3,425	-1.83%
Spay/Neuter	3,489	3,425	-1.83%
Adoption	2,241	2,080	-7.18%
Transfer to Partner	48	61	27.08%
Returned to Owner	93	88	-5.38%
SNR	819	649	-20.76%
TNR	7	104	1385.71%
Foster	208	410	97.12%
Other Outcomes	73	33	-54.79%
Others	239	214	-10.46%
Spay/Neuter	239	213	-10.88%
Adoption	216	175	-18.98%
Transfer to Partner	8	20	150.00%
Returned to Owner	1	12	1100.00%
Foster	4	5	25.00%
Other Outcomes	10	1	-90.00%
Other Surgery	0	1	100.00%
Transfer to Partner	0	1	100.00%



#### **Public Services**

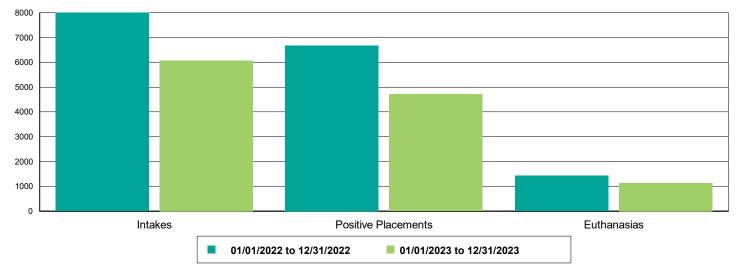
	01/01/22 to 12/31/22	01/01/23 to 12/31/23	Percent Change	
Dogs	2,258	2,602	15.23%	
Owner Requested Euthanasia	933	241	-74.17%	
Public S/N Clinic - Microchips Implanted	0	7	700.00%	
Public S/N Clinic - Surgeries	0	10	1,000.00%	
Public S/N Clinic - Animals Vaccinated	0	11	1,100.00%	
Bordetella	0	10	1,000.00%	
DAPPv	0	9	900.00%	
DEWORM	0	6	600.00%	
Rabies	0	10	1,000.00%	
Vaccine Clinic - Microchips Implanted	292	0	-100.00%	
Vaccine Clinic - Animals Vaccinated	1,305	2,348	79.92%	
Bordetella	614	930	51.47%	
DAPPv	1,258	1,410	12.08%	
DEWORM	11	901	8,090.91%	
K9 FLU BIVALENT	3	0	-100.00%	
MICROCHIP	0	1,404	140,400.00%	
Rabies	1,119	1,020	-8.85%	
Cats	506	562	11.07%	
Owner Requested Euthanasia	270	45	-83.33%	
Public S/N Clinic - Surgeries	5	0	-100.00%	
Public S/N Clinic - Animals Vaccinated	4	0	-100.00%	
FVRCP	4	0	-100.00%	
Rabies	4	0	-100.00%	
Vaccine Clinic - Microchips Implanted	59	0	-100.00%	
Vaccine Clinic - Animals Tested	1	0	-100.00%	
FELV/FIV	1	0	-100.00%	
Vaccine Clinic - Animals Vaccinated	225	517	129.78%	
DEWORM	4	235	5,775.00%	
FeLV	12	0	-100.00%	
FRCPC	212	341	60.85%	
MICROCHIP	0	329	32,900.00%	
Rabies	207	236	14.01%	
Others	154	3	-98.05%	
Owner Requested Euthanasia	154	2	-98.70%	
Vaccine Clinic - Animals Vaccinated	0	1	100.00%	
MICROCHIP	0	1	100.00%	



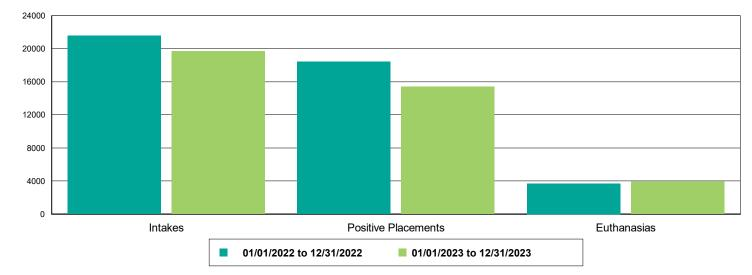


Dog Intakes, Positive Placements, and Euthanasias

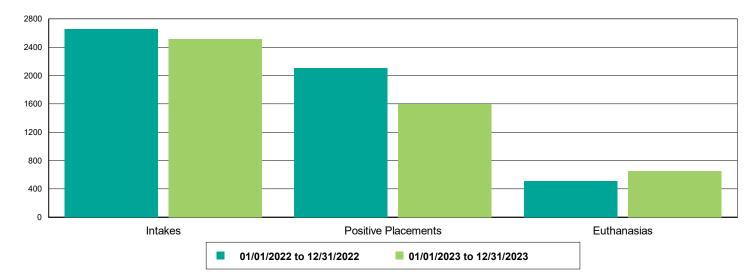
#### Cat Intakes, Positive Placements, and Euthanasias











#### Other Intakes, Positive Placements, and Euthanasias



#### Live Release, Euthanasia, and Adoption Return Rates

		01/01/23 to 12/31/23	Percent Change
risdictions			
Total			
Live Release Rate	81.41%	77.11%	-5.27%
Euthanasia Rate	16.67%	20.58%	23.40%
Adoption Return Rate	4.48%	2.58%	-42.46%
Dogs and Cats			
Live Release Rate	82.05%	78.73%	-4.05%
Euthanasia Rate	16.45%	19.84%	20.65%
Adoption Return Rate	4.90%	2.87%	-41.29%
Young (<= 5 mo)			
Live Release Rate	86.85%	85.08%	-2.03%
Euthanasia Rate	9.96%	10.86%	9.08%
Adoption Return Rate	1.64%	0.64%	-61.20%
Adult (>= 6 mo)			
Live Release Rate	81.00%	77.44%	-4.40%
Euthanasia Rate	17.87%	21.67%	21.26%
Adoption Return Rate	6.01%	3.70%	-38.51%
	0.0170	0.1070	
Dogs	02.070/	70.020/	4.000/
Live Release Rate	<u>83.07%</u> 16.01%	79.02%	-4.88%
Euthanasia Rate	7.05%	<u>20.34%</u> 3.95%	27.10%
Adoption Return Rate	7.05%	3.90%	-43.93%
Young (<= 5 mo)			
Live Release Rate	92.78%	93.15%	0.40%
Euthanasia Rate	5.94%	5.72%	-3.74%
Adoption Return Rate	3.63%	0.83%	-77.21%
Adult (>= 6 mo)			
Live Release Rate	82.38%	77.81%	-5.55%
Euthanasia Rate	16.73%	21.60%	29.11%
Adoption Return Rate	7.35%	4.36%	-40.62%
Cats			
Live Release Rate	80.32%	78.08%	-2.79%
Euthanasia Rate	17.20%	18.72%	8.88%
Adoption Return Rate	1.81%	1.03%	-43.31%
Young (<= 5 mo)			
Live Release Rate	85.04%	81.24%	-4.47%
Euthanasia Rate	11.18%	13.31%	19.05%
Adoption Return Rate	1.18%	0.56%	-52.27%
Adult (>= 6 mo)			
Live Release Rate	77.52%	76.21%	-1.69%
Euthanasia Rate	20.76%	21.92%	5.59%
Adoption Return Rate	2.45%	1.54%	-36.92%



Others			
Live Release Rate	76.17%	64.37%	-15.50%
Euthanasia Rate	18.51%	26.35%	42.36%
Adoption Return Rate	2.01%	0.44%	-78.04%
Young (<= 5 mo)			
Live Release Rate	77.91%	81.29%	4.33%
Euthanasia Rate	10.43%	8.19%	-21.50%
Adoption Return Rate	2.83%	0.00%	-100.00%
Adult (>= 6 mo)			
Live Release Rate	76.07%	63.11%	-17.03%
Euthanasia Rate	19.02%	27.70%	45.65%
Adoption Return Rate	1.95%	0.49%	-75.05%