

#### Intake Totals

	01/01/22 to 01/31/22	01/01/23 to 01/31/23	Percent Change	
All Jurisdictions	1,578	1,518	-3.80%	
Dogs	1,001	1,044	4.30%	
Picked up by Animal Control	617	868	40.68%	
Stray Animals	417	621	48.92%	
Owner Surrenders	52	57	9.62%	
Confiscations	148	190	28.38%	
Dropped off at The Animal Foundation	384	176	-54.17%	
Stray Animals	321	90	-71.96%	
Owner Surrenders	47	67	42.55%	
Adoption Returns	16	16	0.00%	
Born at TAF	0	3	300.00%	
Cats	406	333	-17.98%	
Picked up by Animal Control	196	238	21.43%	
Stray Animals	108	146	35.19%	
Owner Surrenders	20	35	75.00%	
Confiscations	62	57	-8.06%	
Born at TAF	6	0	-100.00%	
Dropped off at The Animal Foundation	210	95	-54.76%	
Stray Animals	179	81	-54.75%	
Owner Surrenders	18	14	-22.22%	
Adoption Returns	3	0	-100.00%	
Born at TAF	10	0	-100.00%	
Others	171	141	-17.54%	
Picked up by Animal Control	112	102	-8.93%	
Stray Animals	54	35	-35.19%	
Confiscations	58	67	15.52%	
Dropped off at The Animal Foundation	59	39	-33.90%	
Stray Animals	31	28	-9.68%	
Owner Surrenders	12	11	-8.33%	
Adoption Returns	4	0	-100.00%	
Born at TAF	12	0	-100.00%	



#### **Outcome Totals**

	01/01/22 to 01/31/22	01/01/23 to 01/31/23	Percent Change
Jurisdictions	1,847	1,499	-18.84%
Dogs	1,042	965	-7.39%
Adoption	373	363	-2.68%
Died	5	3	-40.00%
Euthanasia	137	161	17.52%
Missing/Escaped	10	3	-70.00%
Returned to Owner	339	286	-15.63%
Transfer	178	149	-16.29%
Cats	526	384	-27.00%
Adoption	272	182	-33.09%
Died	6	0	-100.00%
Euthanasia	62	79	27.42%
Missing/Escaped	1	3	200.00%
Returned to Owner	25	13	-48.00%
RTF	25	15	-40.00%
SNR	85	71	-16.47%
Transfer	50	21	-58.00%
Others	279	150	-46.24%
Adoption	213	94	-55.87%
Died	27	14	-48.15%
Euthanasia	24	16	-33.33%
Returned to Owner	5	10	100.00%
RTF	0	3	300.00%
Transfer	10	13	30.00%



#### **Foster Statistics**

	01/01/22 to 01/31/22	01/01/23 to 01/31/23	Percent Change
risdictions			
Total			
Animals Sent to Foster	90	67	-25.56%
Animal Returned from Foster	198	128	-35.35%
Foster Parents	42	49	16.67%
Avg. Time in Foster	106	88	-16.80%
Dogs			
Animals Sent to Foster	45	43	-4.44%
Animal Returned from Foster	54	54	0.00%
Foster Parents	30	35	16.67%
Avg. Time in Foster	43	35	-17.89%
Cats			
Animals Sent to Foster	35	21	-40.00%
Animal Returned from Foster	127	70	-44.88%
Foster Parents	13	12	-7.69%
Avg. Time in Foster	142	132	-6.82%
Others			
Animals Sent to Foster	10	3	-70.00%
Animal Returned from Foster	17	4	-76.47%
Foster Parents	2	2	0.00%
Avg. Time in Foster	30	19	-36.94%

### Foster to Adopt Statistics

•	01/01/22 to 01/31/22	01/01/23 to 01/31/23	Percent Change
risdictions			
Total			
Animals Sent to Foster to Adopt	389	22	-94.34%
Animal Returned from Foster to Adopt	347	51	-85.30%
Foster to Adopt Parents	376	21	-94.41%
Avg. Time in Foster to Adopt	112	386	245.29%
Dogs			
Animals Sent to Foster to Adopt	278	17	-93.88%
Animal Returned from Foster to Adopt	240	30	-87.50%
Foster to Adopt Parents	275	16	-94.18%
Avg. Time in Foster to Adopt	107	371	247.17%
Cats			
Animals Sent to Foster to Adopt	96	3	-96.88%
Animal Returned from Foster to Adopt	103	21	-79.61%
Foster to Adopt Parents	89	3	-96.63%
Avg. Time in Foster to Adopt	127	409	221.50%



Others			
Animals Sent to Foster to Adopt	15	2	-86.67%
Animal Returned from Foster to Adopt	4	0	-100.00%
Foster to Adopt Parents	13	2	-84.62%
Avg. Time in Foster to Adopt	28	0	-100.00%

### **Shelter Surgery Totals**

	1/1/2022 to 1/31/2022	1/1/2023 to 1/31/2023	Percent Change
l Jurisdictions	400	681	70.25%
Dogs	233	506	117.17%
Spay/Neuter	233	505	116.74%
Adoption	61	247	304.92%
Transfer to Partner	23	56	143.48%
Returned to Owner	128	145	13.28%
Foster	13	31	138.46%
Other Outcomes	8	26	225.00%
Other Surgery	0	1	100.00%
Returned to Owner	0	1	100.00%
Cats	142	169	19.01%
Spay/Neuter	142	169	19.01%
Adoption	27	86	218.52%
Transfer to Partner	4	1	-75.00%
Returned to Owner	9	4	-55.56%
SNR	89	56	-37.08%
Foster	8	20	150.00%
Other Outcomes	5	2	-60.00%
Others	25	6	-76.00%
Spay/Neuter	25	6	-76.00%
Adoption	22	6	-72.73%
Transfer to Partner	2	0	-100.00%
Other Outcomes	1	0	-100.00%

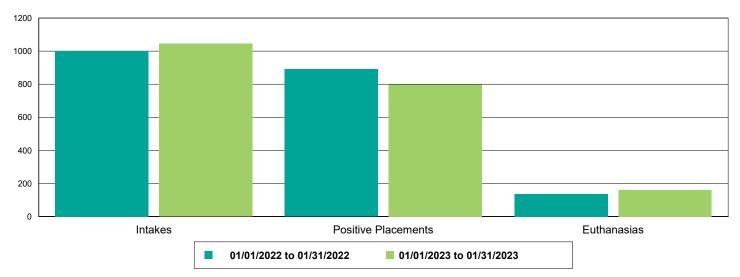


#### **Public Services**

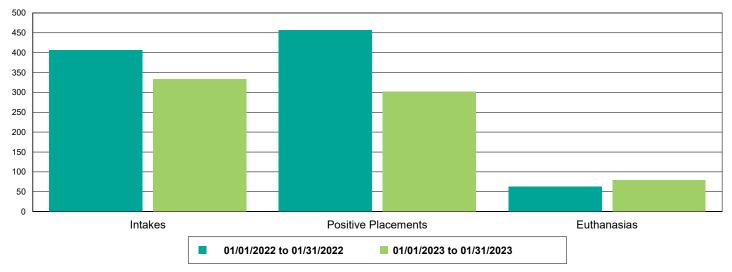
	01/01/22 to 01/31/22	01/01/23 to 01/31/23	Percent Change	
Dogs	112	72	-35.71%	
Owner Requested Euthanasia	112	65	-41.96%	
Public S/N Clinic - Microchips Implanted	0	4	400.00%	
Public S/N Clinic - Surgeries	0	6	600.00%	
Public S/N Clinic - Animals Vaccinated	0	6	600.00%	
Bordetella	0	6	600.00%	
DAPPv	0	6	600.00%	
Deworming	0	6	600.00%	
Rabies	0	6	600.00%	
Vaccine Clinic - Animals Vaccinated	0	1	100.00%	
Rabies	0	1	100.00%	
Cats	26	16	-38.46%	
Owner Requested Euthanasia	26	16	-38.46%	
Others	3	1	-66.67%	
Owner Requested Euthanasia	4	0	-100.00%	



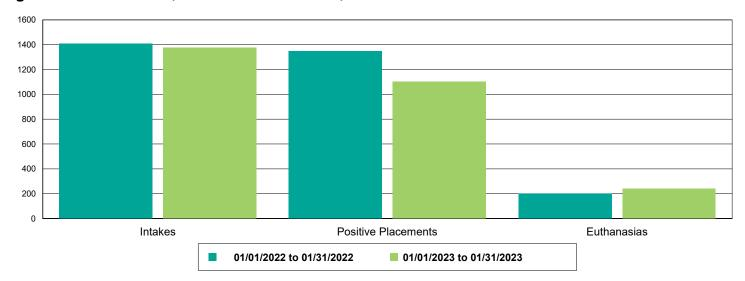
#### Dog Intakes, Positive Placements, and Euthanasias



#### Cat Intakes, Positive Placements, and Euthanasias

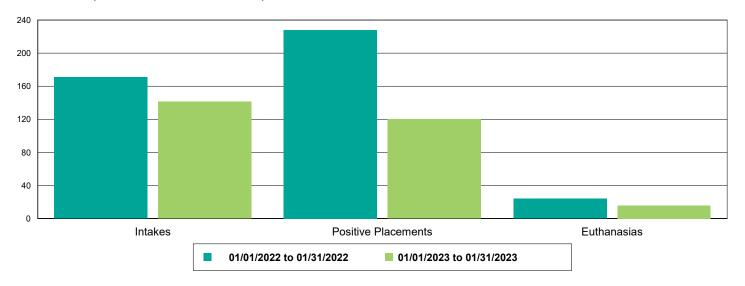


#### Dogs And Cats Intakes, Positive Placements, and Euthanasias





#### Other Intakes, Positive Placements, and Euthanasias





#### Live Release, Euthanasia, and Adoption Return Rates

•	01/01/22 to 01/31/22	01/01/23 to 01/31/23	Percent Change
urisdictions			
Total			
Live Release Rate	85.27%	81.39%	-4.56%
Euthanasia Rate	12.07%	17.08%	41.45%
Adoption Return Rate	2.68%	2.50%	-6.59%
Dogs and Cats			
Live Release Rate	85.91%	81.54%	-5.08%
Euthanasia Rate	12.69%	17.79%	40.18%
Adoption Return Rate	2.95%	2.94%	-0.34%
Young (<= 5 mo)			
Live Release Rate	90.78%	95.24%	4.91%
Euthanasia Rate	6.38%	3.81%	-40.32%
Adoption Return Rate	0.00%	0.00%	0.00%
Adult (>= 6 mo)			
Live Release Rate	85.42%	80.39%	-5.90%
Euthanasia Rate	13.31%	18.97%	42.48%
Adoption Return Rate	3.31%	3.38%	1.98%
Dogs			
Live Release Rate	85.41%	82.69%	-3.18%
Euthanasia Rate	13.15%	16.68%	26.90%
Adoption Return Rate	4.29%	4.41%	2.75%
Young (<= 5 mo)			
Live Release Rate	89.13%	97.37%	9.24%
Euthanasia Rate	6.52%	2.63%	-59.65%
Adoption Return Rate	0.00%	0.00%	0.00%
Adult (>= 6 mo)			
Live Release Rate	85.24%	82.09%	-3.69%
Euthanasia Rate	13.45%	17.26%	28.29%
Adoption Return Rate	4.37%	4.62%	5.78%
Cats			
Live Release Rate	86.88%	78.65%	-9.48%
Euthanasia Rate	11.79%	20.57%	74.54%
Adoption Return Rate	1.10%	0.00%	-100.00%
Young (<= 5 mo)			
Live Release Rate	91.58%	94.03%	2.68%
Euthanasia Rate	6.32%	4.48%	-29.10%
Adoption Return Rate	0.00%	0.00%	0.00%
Adult (>= 6 mo)			
Adult (>= 6 mo) Live Release Rate	85.85%	75.39%	-12.18%
Adult (>= 6 mo) <u>Live Release Rate</u> Euthanasia Rate	85.85% 12.99%	75.39% 23.97%	-12.18% 84.52%



Others			
Live Release Rate	81.72%	80.00%	-2.11%
Euthanasia Rate	8.60%	10.67%	24.00%
Adoption Return Rate	1.88%	0.00%	-100.00%
Young (<= 5 mo)			
Live Release Rate	92.86%	100.00%	7.69%
Euthanasia Rate	0.00%	0.00%	0.00%
Adoption Return Rate	0.00%	0.00%	0.00%
Adult (>= 6 mo)			
Live Release Rate	81.13%	79.59%	-1.90%
Euthanasia Rate	9.06%	10.88%	20.18%
Adoption Return Rate	2.00%	0.00%	-100.00%